

Jeffrey E. Hansen, Ph.D. Center for Connected Living, LLC

There are only two lasting bequests we can hope to bring our children, one of these is roots, the other, wings.

--Johann Wolfgang von Goethe

I have been in practice for over 35 years and have been around long enough to appreciate that each new generation of kids comes with its own struggle of the times. Over the past 10 years or so, the children in my former private practice in Olympia and, more recently, in my practice at Madigan Army Medical Center all too often were presenting with ever increasing behavioral dysregulation to include extreme tantrums, aggression to peers and adults, destruction of property, negative mood, threats to harm self or others, and self-injury. As I started to ponder what was going on, it has been increasingly clear that the common thread appeared to be an ever-growing consumption of media. I began reviewing the literature to see if anyone else was coming to the same conclusion and found seven seminal thinkers who have already been blazing the path toward a better understanding as to what is really going on here:

- Cash, H. & McDaniel, K. (2008). *Video Games and Your Kids: How Parents Stay in Control.* Issues Press
- Doan, A. (2012). Hooked on Games. Coralville, IA: F.E.P. International, Inc.
- Dunckley, V. (2015). Reset your Child's Brain. Novato, CA: New World Library.
- Hari, J. (2018). Lost Connections: Uncovering the Real Causes of Depression And the Unexpected Solutions. Berryville, VA: Berryville Graphics, Inc.
- Kardaras, N. (2016). Glow Kids. New York, NY: St. Martin's Press.
- Kersting, T. (2016). *Disconnected: How to Reconnect our Digitally Distracted Kids*. Independent Publishing Platform.
- Palladino, L. (2015). Parenting in the Age of Attention-Snatchers: A step-by-step Guide to Balancing Your Child's Use of Technology. Boston, MA: Shambhala.
- Turner, A. (2017). Breaking the Feedback Loop: How I Liberated myself from Internet Addiction and you can too. Lexington, KY: Phanarian II.

"The views expressed are those of the author and do not reflect the official policy of the Department of the Army, the Department of Defense or the U.S. Government."

Jeffrey E. Hansen, Ph.D. - Center for Connected Living, LLC

Wilson, G. (2014). Your Brain on Porn. UK: Commonwealth Publishing.

This paper will summarize my thoughts as well as the amazing work of these seminal writers. My hope is that it will enable parents to appreciate that our children are in trouble, serious trouble, so deep in fact that, left unchecked, their futures and in some cases, their very lives, are at stake. But there is hope — new research is offering us a clear understanding on what is happening emotionally, neurologically, and psychologically to media addicted children and well-thought-out parental guidance and, when needed, treatment protocols are being developed and successfully implemented.

Turner (2017) bravely wrote in his book, Breaking the Feedback Loop, of his own struggle with media addiction an act which could have cost him his job security in the media industry. To quote, "I was living in Huxley's future (as described in Brave New World). I couldn't concentrate. I craved instant gratification. I had terrible habits. I carried around a nagging guilt. A deep sickness and anxiety. Despite being at an Ivy League school, I felt I wasn't maturing. I wasn't getting smarter, wiser, more capable, more outgoing, more socially competent. I felt my intelligence was weakening, slipping into a morass I couldn't understand. My thinking was fragmented. I couldn't write logically. All the work that had gone into my education was not resulting in any growth. I wasn't working. I felt soul-sick. I lived on my computer. I didn't take my learning seriously. Rather, I had lost my ability to do so...With my increasingly digital lifestyle, I continually spent less and less time reflecting, less and less time reading. I gobbled up more and more artificial information. I gorged on social media, pornography, click bait articles, TV shows, and movies. Over time my attention span shrank and weakened; I had the cognitive capabilities of a young child. I was overloaded with information but hollowed out inside. I lived in constant state of overstimulation. I had few mental resources available. I couldn't engage with lectures, books, or papers that needed to be written. I felt overwhelmed with reality. I pursued distractions at the expense of my own development...I had a compulsion to constantly consume new artificial stimulants. I was addicted."

Part One: Some Facts and Terms:

Victoria Dunckley (2015) in her book, *Reset your Child's Brain*, Thomas Kersting (2016) in his book, *Disconnected*, and Nicholas Kardaras in his book, *Glow Kids* (2016), ask us to consider some startling emerging trends:

- In a ten-year span from 1994 to 2003, the diagnosis of bipolar disorder in children increased forty-fold (Moreno, C., et al., 2007).
- Childhood psychiatric disorders such as ADHD, autism spectrum disorders, and tic disorders are on the rise (Atladottir et al., 2007).
- Between 1980 and 2007 the diagnosis of ADHD has increased by 800 percent (Dunckley, 2012).
- A December 2015 study in the *Journal of Clinical Psychology* found that ADHD diagnoses rose 43
 percent in the United States, with more than one in ten children now diagnosed with the
 disorder.
- Between 2001 and 2005, ADHD medication prescription rose by 40%.
- Mental illness is now the number one reason for disability findings for children, representing half of all claims filed in 2012, compared to just 5 to 6 percent of claims twenty years ago (SSI Annual Statistical Report, 2012).
- Childhood psychosocial and neurodevelopmental issues have increased proportionally with the insidious growth of electronic screen exposure in daily life. Children 2 to 6 spend 2 to 4 hours per day screen-bound during a period of their lives when sufficient healthy play is critical to normal development (Rideout et al., 2004).

Jeffrey E. Hansen, Ph.D. - Center for Connected Living, LLC

- Computer training in early education, including preschool, has become commonplace, despite a lack of empirical support for its efficacy (Facing the Screen Dilemma: Young Children, Technology, and Early Education, 2012)
- According to a long-term study by the Kaiser Family Foundation in 2010, children 8 to 18 spend on average 7½ hours per day on some form of screens – a 20% rise from just 5 years earlier (Rideout et al., 2010).
- 8 to 10-year-old children spend nearly 8 hours per day on media and older children spend more than 11 hours (AAP, 2013).
- Our children spend more time with media than in school, and media is only second to sleep as the primary activity (AAP, 2013).
- 71% of children have a TV or Internet device in their room (AAP, 2013).
- Teens receive and send on average 3,705 texts per month or about 6 per hour (Rosen, 2012)
- An 11-year-old today is performing at the level that an 8 or 9-year-old was performing at 30 years ago. (Shayer et al., 2007).

Dunckley (2015) remarked, "In 2013 a controversial new diagnosis – *Disruptive Mood Dysregulation Disorder* (DMDD) – was introduced in the DSM-5. The presentation of a child with chronic irritation, poor focus, rageful behavior, meltdowns, and oppositional-defiant behavior was more commonplace, and there is legitimate concern that these children are being misdiagnosed with bipolar disorder or other conditions and are being prescribed antipsychotic medication. In the face of such diagnoses, psychiatrists felt it was necessary to define a new disorder that more accurately matches these children's symptoms, despite a lack of definitive proof that these symptoms indeed represent a true, organic mental health disorder." She goes on to conjecture, "But what if this 'disorder' characterized by dysregulation is not some mysterious new plague, but environmentally related? If we ask ourselves, 'What is the biggest change in our children's environment compared to only one generation ago?' the answer is not gluten, pesticides, plastics, or food dye, but the advent of the Internet, cell phones, and wireless communication. Might DMDD really be a by-product of constant bombardment from electronic screen devices, causing the brain to short-circuit? And what if the systematic removal of such screen devices provided much-needed relief, almost immediately?"

Electronic Screen Syndrome (ESS) as defined by Dunckley (2015) is a constellation of symptoms from exposure to electronic screens as characterized by a state of hyperarousal (fight or flight) and mood dysregulation. ESS is essentially a disorder of dysregulation. Due to the overstimulating nature of interactive screen time, the nervous system shifts into fight or flight mode, which leads to dysregulation and disorganization of various biological systems. Sometimes this stress is immediate and obvious, such as while playing a video game. At other times the stress response can be subtler and takes place gradually from repetitious screen interaction, such as frequent on-going texting and social media consumption. Finally, it might be delayed only to erupt after years of screen-time have accumulated. Regardless of which pathway, repeated fight-or-flight overstimulation of the nervous system from electronics will often have an end result of a very dysregulated child. Dunckley (2015) notes that one way of thinking about ESS is to view electronics as a stimulant (in essence, not unlike caffeine, amphetamines, or cocaine). Electronic screens put the body into a state of high arousal and hyperfocus which is then followed by a "crash." This type of overstimulation is able to cause various chemical, hormonal, and sleep disturbances in exactly the same way as other powerful stimulants can. Very important, just as a drug can affect the user long after stopping the drug and all traces of the drug in question are out of the body, excessive electronic media consumption can impact on the central nervous system long after the offending device has been removed. In fact, abuse and addiction of

Jeffrey E. Hansen, Ph.D. - Center for Connected Living, LLC

stimulant drugs such as methamphetamines and cocaine have a curiously similar presentation to that of ESS to include mood swings, difficulties in concentration, and narrowed range of interests outside of the substance or activity of choice.

Warning signs of ESS (Dunckley, 2015):

- Is revved up all the time
- Has meltdowns over minor frustrations
- Has full-blown rages
- Becomes irritable when asked to stop playing video games or to get off the computer
- Pupils are dilated after using electronics
- Hard time making eye contact after screen-time or in general
- Attracted to screens like a moth to a flame
- Less happy than normal or a loss of interest in otherwise pleasurable activities (anhedonia)
- Difficulty making or keeping friends
- Narrowed range of interests, or that these interests mostly revolve around screens
- Thirst for knowledge and natural curiosity have dampened
- Grades have fallen and/or is not working up to potential
- Teachers, pediatricians, or therapists have suggested ADHD, bipolar disorder, depression, anxiety disorder, or possibly even psychosis, and there is no family history of the disorder
- Multiple practitioners have given differing or conflicting diagnoses
- Preexisting conditions such as autism spectrum disorder or ADHD appear to be getting worse
- Is "wired and tired," like being exhausted but can't sleep, or sleeps but doesn't feel rested
- Seems lazy and unmotivated and has poor attention to detail
- Seems stressed, despite no evident stressors
- Receiving services at school but they don't seem to be helping

Screen-time (Dunckley, 2015):

Screen-time refers to any and all time spent in front of any device that involves a screen to include:

- Computers
- Cell phones
- Televisions
- Video games
- Laptops
- Tablets
- Digital cameras
- E-readers

This encompasses any screen-related activity be it for work, pleasure, or school to include:

- Time spent texting
- Video chatting
- Surfing the Internet
- Gaming
- Emailing
- Engaging in social media
- Using apps
- Shopping online

Jeffrey E. Hansen, Ph.D. - Center for Connected Living, LLC

- Writing and word processing
- Reading from an electronic device such a tablet or Kindle
- Scrolling through pictures on a phone

Interactive versus Passive Screen-Time:





According to Dunckley (2015) Interactive screen-time involves screen activity whereby the user regularly interfaces with an electronic device whether it is a touch screen, keyboard, console, motion sensor, etc. On the other hand, passive screen-time refers to activities such as watching programs on a TV across the room. These days parents often let their children watch TV shows on handheld devices such as a laptop or iPad and this type of viewing of media is substantially more stimulating and dysregulating and, as such, is considered interactive screen-time. Dunckley (2015) notes that there is a growing body of research that both forms of screen-time are connected with health problems and developmental issues such as obesity, depression, sleep problems, attentional problems, slower reading development, and decreased creativity, etc. Moreover, the research is becoming clearer that interactive screen-time is intensely more problematic than passive screen-time, which is a critical point as many parents believe the opposite is true and make efforts to limit passive screen-time rather than active as they wrongly conclude that screen-time which engages the child's brain is better. However, it is this "interaction" that is one of the most salient factors that contribute to hyperarousal and, as such, any potential benefit from the "engaging" activity is overridden by "stress-related" reactions. For example, as cited in Dunckley's book, a 2012 study surveying the habits of over 2,000 elementary school and junior high students found that the minimum amount of screen-time associated with sleep disturbance was just 30 minutes for interactive (computer or video gaming) as compared to two hours for passive media (TV).



Jeffrey E. Hansen, Ph.D. - Center for Connected Living, LLC

Part Two: How the Brain Gets Hooked on Digital Drugs?:

Men have become the tools of their tools - Thoreau.

As Kardaras (2016) stated in his book, *Glow Kids*, that in order to fully understand addiction, we need to understand the brain's reward system and the impact of **dopamine** on that reward pathway.





Specifically, how much dopamine is activated by a substance or behavior is correlated directly with the addictive potential of that substance or behavior. **Dopamine**, as many of us know, is the "feel-good" neurotransmitter that is the most critical and important part of the addiction process. Dopamine was discovered in 1958 by Arvid Carlsson and Niles-Ake Hillarp at the National Heart Institute of Sweden. As also noted by psychologist Dr. Susan Weinschenk (2009) **dopamine** is created in various parts of the brain and is critical in several brain functions to include:

- Thinking
- Moving
- Sleeping
- Mood
- Attention
- Motivation
- Seeking and reward



Inspired to watch because of dopamine.

When an individual performs an action that is satisfying to a need or fulfills a desire, dopamine is released into the nucleus accumbens, a cluster of nerve cells beneath the cerebral hemispheres that are specifically associated with reward and pleasure. This is also known as the brain's "pleasure center." Basically, engaging in a pleasure-seeking behavior increases dopamine levels so that the dopamine pathway is activated which tells the person to repeat what s/he just did in order to continue that "feel-

Jeffrey E. Hansen, Ph.D. - Center for Connected Living, LLC

good" sensation or as what Kardaras calls it "the dopamine trickle." From an evolutionary perspective, this dopamine trickle is an important survival mechanism as it rewards, and thus, incentivizes essential and important biological and social functions such as eating, procreation, love, friendship, and novelty seeking. Natural dopaminergic activities, such as eating and sex usually come after effort and delay and, as previously mentioned, serve a survival function. These are called the "natural rewards" as contrasted with addictive chemicals/behaviors (which can highjack the same circuity). In other words, addictive drugs and behaviors, such as gambling and video gaming, actually offer a short-circuit to this process which only ends up flooding the nucleus accumbens with dopamine and does not serve any biological function.

As Wilson (2014) points out, the evolutionary purpose of dopamine is to motivate you to do what serves your genes. The bigger the hit of dopamine, the more you want or even crave the goal. Dopamine surges are the barometer by which you determine the potential value of any particular experience. Moreover, dopamine tells you what to remember by rewiring your brain by virtue of new and even stronger nerve connections.

Although dopamine has been referred to as the "pleasure molecule," it is in actuality more about seeking and searching for pleasure, rather than pleasure itself. Dopamine is more involved in drive and motivation to seek. The "final reward" or what we experience as feelings of pleasure, Wilson (2014) writes, involve the release of **endogenous opioids**. You can think of dopamine as "wanting" and opioids as "liking." As psychologist Dr. Weinschenk explains, dopamine causes us to want, desire, seek out and, search; however, the dopamine system is stronger than the opioid system and we hence seek more than we are as satisfied..." Seeking is more likely to keep us alive rather than sitting around in a satisfied stupor. (Weinschenk, 2009). "Addicts want it more but gradually like it less. Addiction might be thought of as wanting gone amok." (Wilson, 2014).

Wilson (2014) goes on to explain that the neurological process does not stop there. Highly salient activities, in this case addiction, lead to the accumulation of **DeltaFosB**, a protein that activates the genes involved with addiction. The molecular changes it potentiates are almost identical for both sexual conditioning and chronic drug use. Specifically, **DeltaFosB** rewires the brain to crave IT whatever IT is. This is quite adaptive in situations in which survival is furthered by overriding satiation mechanisms (e.g., 'I'm full, I'm done."). In terms of survival of the species, Wilson points out that excess food or sex signals the brain that you have hit the "evolutionary jackpot" and a powerful incentive kicks in gear. For example, wolves which need to stow away huge amounts of food (up to twenty pounds) of a single kill will continue to consume their kill even though they are full. This is particularly salient in porn addiction. In a sense, dopamine is like the foreman on a construction site barking orders and **DeltaFosB** is the worker on the site. Dopamine is yelling, "This activity is really important, and you should do it again and again" (Wilson, 2014). **DeltaFosB** is responsible for ensuring that you remember and repeat the activity. This repeated process produces what is called **sensitization** which is based on the principle, "Nerve cells that fire together, wire together." Repeated activity strengthens cell connections.



Jeffrey E. Hansen, Ph.D. - Center for Connected Living, LLC

As the brain recognizes that it needs a rest, it will kick out **CREB** in an effort to slow things down. In essence, **DeltaFosB** acts like the gas pedal and **CREB** functions as the brakes. It specifically inhibits dopamine and endogenous opioids in an effort to take the joy out of the binging/addictive behavior or substance so that you can give it a rest (Wilson, 2014). This numbed pleasure response that is induced by CREB is often identified as **desensitization** which leads to **tolerance** - the need of increasingly higher doses to achieve the same effect. Tolerance is a key factor in addiction (Wilson, 2014).

While **CREB** can help to perhaps curb less sensational behaviors such as too many portions of a good meal, it has little chance against high valence substances such as cocaine, porn media, and intense game media. This leads to what Wilson (2014) calls "nature's cruel joke." Specifically, **CREB's** attempt to suppress dopamine and natural/endogenous opioids is insufficient to shut down the process in highly salient addictions/behaviors in today's world. Therefore, the person's pleasure response is not sufficiently attenuated, so he/she is driven to more extreme addiction behavior. In other words, **CREB** can lead to tolerance, which can result in more compulsive use and escalation, which is particularly salient in porn addiction.



CREB says, "Slow it Down!"

So, we see that chronic overstimulation can lead to two opposite effects:

- Increased dopamine activity (wanting/seeking it more) sensitization via DeltaFosB
- Decreased dopamine and opioid activity (liking it/enjoying it less) via desensitization via CREB

Increased dopamine activity (wanting/seeking it more) –
sensifization via DeltaFosB

Decreased dopamine and opioid activity (liking it/enjoying it less) – desensitization via CREB

Sadly, the evolutionary process has not provided any way to withstand that onslaught of dopamine in that when people become addicted, they experience a reduction of dopamine or a shutdown of dopamine in order to give some reprieve to the overwhelmed receptor cells. So, with this reduced capacity to produce dopamine naturally, the addicted individual enters into a vicious cycle whereby he needs to ingest increasing amounts of the addictive substance in question or engage in the addictive behavior in question just to maintain his dopamine level (Wilson, 2014).

Then, as a "double whammy," this chronic exposure to addictive behaviors or substances then impacts negatively on the prefrontal cortex, which among other things is the brain's decision-making center which is associated with impulse-control or "braking mechanism." As the prefrontal cortex's braking mechanism becomes increasingly impaired, the person is far less able to put on the brakes and refrain from the addictive substance or behavior (Wilson, 2014).

Jeffrey E. Hansen, Ph.D. - Center for Connected Living, LLC

Barta (2018) expands on the impact of changes in dopamine regulation with considerable emphasis on arousal.

Wilson (2014) notes that all addictions, regardless of their differences, result in an established set of "core brain changes" which, in turn, present as recognized signs, symptoms, and behaviors such as those listed in the Three C's:

- 1. <u>Craving and Preoccupation</u> with obtaining, engaging in or recovering from the use of the substance or behaviors in question.
- Loss of <u>Control</u> in using the substance or of engaging in the behavior and noted by increasing frequency or duration, larger amounts or intensity, or increasing the risk and behavior in an effort to obtain the desired effect.
- 3. Negative Consequences in physical, social, occupational, financial, or psychological areas.

Kardaras (2016) points out that certain substances or behaviors "trickle" dopamine more than others. For example, brain imaging research reveals certain foods and activities raise dopamine by the following amounts (Koepp et al., 1998; Guangbheng et al., 2012):

- Chocolate 50% increase
- Sex 100% increase
- Snorting cocaine 350%
- Crystal meth 1,200%
- Video gaming 100% (keep in mind that this finding was based on a 1998 study when video gaming was relatively mild by today's standards and the increase might be much more with current gaming media).

Normal brain Dopamine release activity Brain of obese person Brain of cocaine user Brain of alcoholic

This slide displays areas of brain activity after showing video game addicts triggers consisting of video game footage. The areas of activation occur in similar patterns in brains of people addicted to drugs and gambling.

Jeffrey E. Hansen, Ph.D. - Center for Connected Living, LLC

<u>Part Three: The Impact of Electronic Screen Media on your Child's Brain, Body,</u> and Behavior:

"I like to play indoors better, 'cause that's where all the electrical outlets are."

--Paul, fourth grader in San Diego



The Eyes:

As noted by Dunckley (2015), the eyes provide a very potent route for electronic screen toxicity, regardless of the content being processed. The eyes are the only part of the central nervous system which is directly exposed to the outside world. Directly behind each eye are the retina and the optic nerve which take in information in the form of light. The optic nerve extends back from each eye and then crosses at the base part of the brain where it then communicates with the pineal gland which has as its main job to help regulate the sleep-wake cycles by secreting melatonin which is triggered by darkness. The unnaturally bright and excessive light of screens dysregulate this system and disrupt and desynchronize the body clock and other important biological rhythms. Dunckley (2015) also notes that interacting with media alters normal eye movements to include those used for changes in depth perception which influences visual and vestibular (balance and body position) development, cognition, and mood regulation. Finally, the eye itself can possibly suffer as well. Dunckley notes that in addition to eye strain "computer vision syndrome" results in blurred vision, headaches, and dry, irritated eyes. The LED light emitted from screens has been implicated in actual damage to the retina in some laboratory and animal studies, specifically blue light and intense light. Screen-time has also been found to correlate with a narrowing of retinal blood vessels which is a marker for cardiovascular disease (Dunckley, 2015).

The Brain:

The brain is wider that the sky.

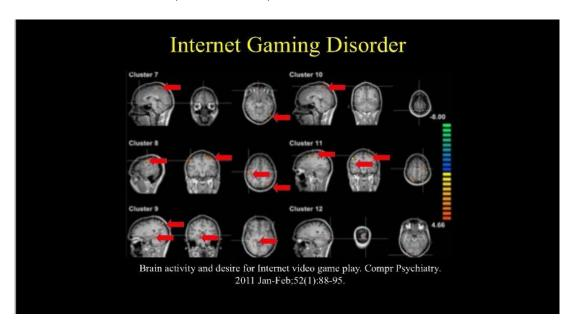
--Emily Dickinson

Dunckley (2015) writes that the brain is evolutionarily designed to respond to stimulating input – brightness, color, contrast, and movement which is called the **orienting response**. The orienting response helps us to assess a threat before we determine to fight or flee. However, when these stimuli are artificially created, the brain's orienting response gets hijacked which, in turn, creates chemical, electrical, and mechanical shifts that end up raising arousal levels and, as this happens repeatedly, the

Jeffrey E. Hansen, Ph.D. - Center for Connected Living, LLC

brain stays on heightened alert. In addition, as noted above, the natural reward pathways, most specifically dopaminergic, are altered in the brain.

Kardaras (2016) notes that the overstimulation of the glowing lights and flashing lights of screens can damage **myelin** in neural pathways. Myelination is an important process that acts to insulate nerve cell axons to increase the speed at which information travels from one nerve cell to another. The myelinated axon can be likened to an electrical wire with insulating material around it. As Kardaras (2016) points out, myelin is extremely vulnerable to disruption and specifically oligodendrocytes, the brain cells that produce cholesterol for proper myelination can be damaged by trauma, environmental stressors, toxins, certain drugs, and overstimulation. He adds that when myelin is destroyed by overstimulation during key developmental periods, problems such as our ability to focus, our ability to feel empathy, and or ability to discern reality can all be negatively affected. It has been conjectured that myelination abnormalities can, in part, drive certain brain neuropsychiatric disorders that impact our entire life cycle from ADHD and autism in infants and children, to schizophrenia and drug addiction in teens and young adults, and to Alzheimer's in seniors (Kardaras, 2016).



The Body:

Dunckley (2015) notes that in addition to the effects of electronic screens on the eyes and brain are the effects on the child's body. As a result of electronic screen interaction:

- Blood flows away from the organs like the gut
- Blood pressure increases
- Stress hormones are released

All of these processes prepare the body for fight-or-flight. The research indicates that all forms of screen-time create subtle changes in the cardiovascular system which can cause significant damage over the course of time. The fact that screen-time is associated with what Dunckley (2015) refers to as **metabolic syndrome** is very concerning. Metabolic syndrome is a combination of the following:

High blood pressure

Jeffrey E. Hansen, Ph.D. - Center for Connected Living, LLC

- Midsection weight gain (spare tire)
- Abnormal cholesterol levels
- High fasting blood sugar

Metabolic syndrome is a serious condition that can promote:

- Diabetes
- Heart disease
- Stroke

Dunckley (2015) writes that up until recently, metabolic syndrome was rarely seen in children but is now sadly becoming increasingly commonplace. We are not clear on why it develops in some individuals but not in others. Nonetheless, it is believed to be connected in some way to chronic stress and poor sleep. More telling is the fact that the connection between metabolic syndrome and screen-time holds, regardless of level of activity, which supports that screen-time results in unhealthy physiological changes that surpass those changes due to low activity level (Dunckley, 2015).

Hyperarousal – Fight or Flight:



Dunckley (2015) notes that through the eyes, brain, and body, excessive consumption of media sends unnatural and overstimulating messages to the nervous system which trigger and promote the fight-or-flight response and ensuing Electronic Screen Syndrome (ESS). It takes very little screen-time in many children to get them all wound up because so many mechanisms can fire at once and then feed off one another. Each of these processes or mechanisms can, by itself, self-perpetuate the stress cycle which, in turn, lowers the child's ability to handle future stress (Dunckley, 2015).

In a very bravely candid and enlightening interview cited in Kardaras (2016), **Dr. Andrew Doan**, who received his M.D. at Johns Hopkins and also earned a Ph.D. in neuroscience, described his own extreme media addiction and subsequent hyperarousal symptoms while he was in medical school over a decade and a half ago, "I had pain from my clicking finger all the way up to my forearm. And my cortisol levels were shot - through my hypothalamus-adrenal-pituitary axis (HPA), so I was getting fat because I had all of this cortisol floating around. I didn't exercise, so I was retaining more body fat. And then finally my HPA axis was all dysregulated so I was more prone to infection - I had pimples all over my face, I had stretch marks beginning. And then, finally, I got an infection in my armpit!

So, in addition to the carpel tunnel, I had this armpit infection that was streaking down my arm. And on top of that, because my blood pressure was going up because of the gaming adrenaline rush - my blood pressure was high, my cholesterol was high. And because my blood pressure was high, and I was sitting all of the time, I had hemorrhoids the size of walnuts. - I mean, literally! I was a young man - I was pissed off. Why do I have hemorrhoids like some pregnant women do? We're talking about bloody, painful hemorrhoids...So I'm convinced that if people are addicted to this thing, it's going to ruin their lives. It

Jeffrey E. Hansen, Ph.D. - Center for Connected Living, LLC

almost ruined mine - and it almost ruined my son and almost destroyed his confidence and his opportunities." The reader is encouraged to read Dr. Doan's excellent book, Hooked on Games, for more detail on the devastating impact that media addiction had on his life and how he overcame it.

Kardaras (2016) states that HPA dysregulation is correlated with depression, anxiety, psychotic breakdowns, and various mental disorders.

Dunckley (2015) describes how the **following screen-related factors can contribute to fight-or-flight reactions** as summarized below:

- Intense Sensory Stimulation: Bright screens, quick movements and supersaturated colors all
 feed into sensory overload. This intense stimulation serves to heighten attention and arousal,
 which feed into fight-or-flight (Ivory et al., 2007). Dunckley (2015) notes that after the arousal,
 the brain then experiences deprivation which can be uncomfortable and then lead to extreme
 irritability.
- Psychologically Engaging Content or Activity: The more engaging or enticing the activity or game
 is, the more dopamine-related activity and arousal are increased which in turn reinforces itself
 over time which makes it increasingly difficult to stop. Game developers are very aware of this
 and use violent, competitive, sexual, interesting, and/or shocking images and content to spike
 arousal for fight-or-flight responses (Ivory et al., 2007; Gentile, 2005). In terms of game type,
 role-playing also known as MMORPG (Massively Multiplayer Online Role-Playing Games) are
 much more likely to promote addiction (Ng et al., 2005).
- <u>Disruption of the Body Clock</u>: When the brain is excessively exposed to unnatural bright light from electronic screens, the hormone melatonin which serves as a sleep signal is suppressed and the ensuing natural biorhythms are disrupted (Higuchi, 2003). We know that the light from electronic screens is especially high in blue tones which mimics daylight. These changes in biorhythms and production of melatonin degrade the quality of sleep as the body does not enter into the deeper phases of sleep as often or as long as needed. The research indicates that screen exposure results in delayed sleep onset and suppression of REM sleep which is necessary for clearing the brain and solidification of learning (Cajochen et al., 2011). We know that if he brain does not have enough restorative sleep, it will not function well. Your muscles become excessively fatigued and you feel exhausted the next day even if total sleep time is adequate. In an effort to compensate, the body then releases stress hormones such as adrenalin and cortisol as a means of keeping you awake which helps to create a vicious cycle. Moreover, exposure to as little as 15 minutes close to bedtime can create these effects (Dunckley, 2015).
- Reward and Addiction Pathways: Brain-scan studies have demonstrated that large amounts of dopamine are released when video games are played (Koepp et al., 1998) which is the primary chemical associated with reward pathways as previously noted. Dunckley (2015) points out that this process can occur when there is no toxic substance such as cocaine and adds that compulsive video gaming and Internet use can be considered "arousal addiction" in that the user becomes addicted to high levels of stimulation and arousal and subsequently needs increasing levels of stimulation to attain or sustain that feeling. Tolerance then sets in as the reward pathways identical to those in chemical addictions become overactivated.

Jeffrey E. Hansen, Ph.D. - Center for Connected Living, LLC

- <u>Vividness, Screen Size, and Place</u>: Not only is content an issue, the research shows that other factors such as movement, pans, zooms, and how vivid/lifelike the images are serve to trigger the orienting response and fuel repeated fight-or-flight responses (Datenbur et al., 2009).
- Media Multitasking: Multitasking is a misnomer as discussed elsewhere in this paper and is better described as multi-switching. We know that attempting to juggle more than one thing at a time puts additional cognitive load on the brain which then in turn increases arousal and stress. It is typical for kids and teens to chat, text, watch TV, play video games, surf the internet, Skype, check email and/or do homework in various combinations. The research is clear that multi-tasking/multi-switching leads to physiological stress, impaired cognition, sensory overload, and negative mood (Mark, 2014; Becker, 2013).
- <u>Radiation from Magnetic Fields (EMFs)</u>: Although somewhat controversial, it has been speculated that EMFs possibly are another source of hyperarousal and other stress responses, if not for all but for some people.

The Impact of Chronic Hyperarousal reported by Dunckley (2015) is summarized below:



- Blood Flow Shifts: When a person is under stress, blood flow to the brain is shunted away from the higher regions of the brain, i.e., the cortex, and directed to the more primitive parts of the brain, i.e., the limbic or old brain, in an effort to promote survival. As Dunckley (2105) notes, when addiction of any kind occurs in adolescence, there is a tendency to stunt the development of the frontal lobe which, in particular, is responsible for decision-making, organization, planning, attention, impulse-control, task completion, emotional regulation, and inhibition among others. She posits that if screen time indeed induces a stress response and activates the addiction pathways, it very well could affect brain development in the long term by decreasing blood flow to the cortex and frontal lobe (Dunckley, 2015).
- <u>Elevated Cortisol</u>: As noted by Dunckley (2015), studies indicate that electronic screen activity impacts the regulation of cortisol (Wallenius, 2010). Although adrenaline is the primary hormone that is secreted in an acute stress reaction, in chronic stress reactions, the dominant hormone released is cortisol. While cortisol helps to protect and promote survival in the short term, elevated levels of cortisol over longer periods of time actually become quite harmful. As noted earlier, chronically elevated cortisol is associated with obesity, diabetes, hormone imbalance, metabolic syndrome, and high blood pressure (Pervanidou et al., 2011). When we are under significant stress and when the body then needs access to fuel, cortisol allows for increased blood sugar to be available by counteracting insulin. This is not a problem in the short

Jeffrey E. Hansen, Ph.D. - Center for Connected Living, LLC


term but if it continues for longer periods of time, it can promote weight gain specifically concentrated in the abdominal area and cause problems with insulin regulation. In addition, elevated cortisol dysregulates the production of other hormones to include the thyroid and reproductive hormones and over extended periods of time excessive cortisol actually damages the brain (Nepomnaschy et al., 2004; Chrousos, 2012).

Oxidative Stress: Dunckley (2015) states that chronic stress, be it electronically triggered or otherwise, ends up putting damaging stress on the very system that fights stress. On a molecular level, all cellular reactions in the body produce free radicals and these free radicals are unstable as they have unpaired electrons that seek to grab another electron in an effort to become stabile. When a particular cell is healthy, the free radicals are cleared out or scavenged by sufficient amounts of antioxidants and appropriate balance is preserved. However, when the cell's natural defenses are overwhelmed due to excessive stress, the antioxidants or scavengers are depleted, and oxidative stress or excessive free radicals develop. The free radicals and the unstable molecules which contain them build up and will then steal electrons from their own tissue. Proximal fats, proteins, and DNA are particularly vulnerable to being damaged. Over the course of time, this progresses to cause inflammation, tissue damage, and poor efficiency which lead to increasing degradation of the cell's ability to deal with acute and prolonged stress. The brain is especially susceptible to oxidative stress. First, oxidative stress can promote disruption of the blood-brain barrier which causes it to be more vulnerable to toxins. Second, oxidative stress degrades the myelin or fatty sheaths that insulate brain cells which promotes aberrant firing networks. Finally, the developing brain is particularly vulnerable to oxidative stress, much more so than the adult brain, as it is highly dynamic with increased energy needs (Dunckley, 2015).

The ADHD Effect:

"Our feelings of anxiety are genuine but confused signals that something is amiss, and so need to be listened to and patiently interpreted -- processes which are unlikely to be completed when we have to hand, in the computer, one of the most powerful tools of distraction ever invented. The entire internet is in a sense pornographic, a deliverer of a constant excitement that we have no innate capacity to resist, a seducer that leads us down paths that for the most part do nothing to answer our real needs."

-- Alain de Botton



Jeffrey E. Hansen, Ph.D. - Center for Connected Living, LLC

Kardaras (2016) notes that there is ample research which shows that exposure to video games and television in childhood and adolescence leads to significant risk for subsequent attention problems. In addition, he suggests that experiencing something exciting makes it increasingly difficult to downshift to something less exciting. He adds that it has been hypothesized that frequent exposure to screens may actually compromise a child's ability to focus on specific tasks that are not as inherently attention-captivating such as mundane tasks like schoolwork. Dr. Dimitri Christakis, cited in Kardaras (2016) writes, "I think that the concern is that the pacing of the program, whether it's video games or TV, is overstimulating and contributes to attention problems." In an earlier 2004 study also cited in Kardaras (2016), Christakis found that the more TV a child watches between the ages of one and three, the greater the probability that he or she will end up developing attention problems by age 7. Moreover, this study determined that for each hour of TV consumption, the risk of attention problems increased by 10% over that of a child who didn't watch TV. Dr. Christakis states, "When you condition the mind to become accustomed to high levels of input, there's a chance that reality can be just too boring."

Kardaras (2016) reports that brain-imaging research specifically shows that the prefrontal cortex which, among other things, controls impulsivity, a big component of ADHD, is compromised by exposure to screens.

Kersting (2016) cites Dr. Elias Aboujaounde, the director of Stanford University's Impulse Control Disorder Clinic, "The more we become used to just sound bites and tweets, the less patient we will become with more complex, more meaningful information. And I do think we might lose ability to analyze things with any depth and nuance. Like any skill, if you don't use it, you lose it" (Evangelista, 2009). Kersting (2016) notes that this technology use and brain neuroplasticity research led Dr. John Ratey, Clinical Professor of Psychiatry at Harvard School of Medicine, to coin the term, acquired attention deficit disorder. Kersting (2016) suggests that it is possible that potentially thousands of children and teens are being misdiagnosed with disorders that they don't in reality have and are being inappropriately prescribed powerful medications to treat them.

Pediatric Neurologist Dr. Martin Kutscher (2017) identifies three attentional networks in his excellent and research-based book, *Digital Kids*:

- <u>Stay-on-task network</u>: This requires willful attention to a given task and it is this network that allows us to actually execute a plan in a linear fashion. It is also called a "top-down" attention, as it is **voluntary** and is evolutionarily placed in the "top" part of the brain and, as such, attempts to exert control over the lower parts of the brain.
- <u>Sensory/emergency network</u>: No matter what we are doing, our sensory network is constantly scanning our environment for safety and opportunity. Kutscher (2017) notes that these sensory detectors also pull us into multi-media and colorful video games. As a matter of safety, it is always switched on. Palladino (2015) notes that this system which she terms the **involuntary** network follows the strongest stimulus that capture it.
- <u>Daydreaming network</u>: This comes into play when the aforementioned networks are not actively dealing with a situation. It is during this time that the brain is able to ponder, think in a creative and non-linear fashion, consolidate previous learning, and restore itself. As Kutscher (2017) points out, "It is not only okay to be bored but some boredom is essential for the brain to function well."

Jeffrey E. Hansen, Ph.D. - Center for Connected Living, LLC

Kutscher (2017) explains that the insula is believed to be involved in switching between these networks and that this switching takes energy and can result in fatigue and stress. Carr (2011), cited in Kutscher (2017) notes, "Many studies have shown that switching between just two tasks can add to our cognitive load, impeding our thinking and increasing the likelihood that we'll overlook or misinterpret important information." Kutscher (2017) points out that this is very important as it is part of the answer as to why a child can pay attention to video games but not do his homework. Specifically, the *stay-on-task* part of attention in video games is constantly bolstered by the *sensory/emergency network* which is involuntary and effortless. On the other hand, writing an essay with paper and pencil does not share this *effortless* energy draw, and instead relies mostly on voluntary and fatiguing effort.

Kutcher (2017) adds that, contrary to popular belief, our brain is not able to **multitask**. A much more accurate term is **multi-switching**. He notes that engaging in digital distractions while attempting to do homework wreaks havoc on the attentional process. Depending on the study, research indicates that re-orientation to a task can take 1 to 5 minutes and, in some cases, as long as 25 minutes. Kersting (2016) cited a functional magnetic resonance imaging (fMRI) research study which indicated that people who multi-switch use about twenty times more of their brain while engaging in simple multi-switching exercises. An unforeseen outcome of this research revealed that multi-switchers used the wrong part of their brain, the part known as the visual cortex. On the other hand, low multi-switchers needed only a small amount of "brain power" to complete the task and they used the appropriate region of the brain for the task at hand, namely, the prefrontal cortex (Ophir, 2009).

Kutscher (2017) notes that the *stay-on-task or voluntary attentional network* – the ability to willfully control where to focus your attention and hence control your actions – is a very critical skill to master and is perhaps the most important predictor of future success. He cited the landmark **marshmallow test** conducted at Stanford University. Kids were offered a treat, such as a marshmallow, and told that they could eat it right away or if they waited alone for 15 minutes, they could have two instead. Most kids could only wait three minutes before eating up and only 30% were able to last the full 15 minutes. Most interesting, follow-up studies on these kids up until age 40 showed that those children who were able to wait the distance, did better on multiple aspects of life (Palladino, 2015,):

- Higher Scholastic Aptitude Test (SAT) scores
- More successful education
- Better success at keeping friends
- Greater financial success



It is fascinating that the scores on the marshmallow test were even more predictive than IQ. Thus, teaching our children self-control/voluntary attention is very crucial to future success.

Dunckley (2015) notes that children with attention problems generally have significant difficulty sustaining and shifting attention as well as initiating and completing goal-oriented activities, especially

Jeffrey E. Hansen, Ph.D. - Center for Connected Living, LLC

when the task is tedious or difficult. In addition, there are difficulties in **executive function** which include:

- Planning
- Organizing
- Revising
- Strategizing
- Attending to details
- Managing time and space
- Inhibition of negative behaviors (putting on the brakes)

Dunckley (2015) notes that difficulties with attention and executive functioning have profound impact on the quality of life from academics to career to success in personal relationships. She shares that attention and executive functioning are very much dependent on dopamine and another neurotransmitter, norepinephrine, and that it is these two chemicals that ADHD medications seek to increase. Dunckley (2015) states that Electronic Screen Syndrome (ESS) can look exactly like ADD and will most definitely exacerbate ADD if it preexists.

Turner (2017) notes that symptoms of ADHD can be environmentally induced. He cited a 2015 Microsoft report that recognized a decline in attention span as a result of our interaction with our digital environment. Turner reported that this report was *removed* from the Internet, but beforehand, publications had covered it. "A recent study form Microsoft Corporation has found that this digital lifestyle has made it difficult for us to stay focused, with the human attention span shortening from 12 seconds to 8 seconds in more than a decade. If that doesn't scare you, a goldfish reportedly has an attention span of nine seconds" (Turner, 2017).

Depression:



Cyber void is so full of amazing emptiness that makes us feel fulfilled."

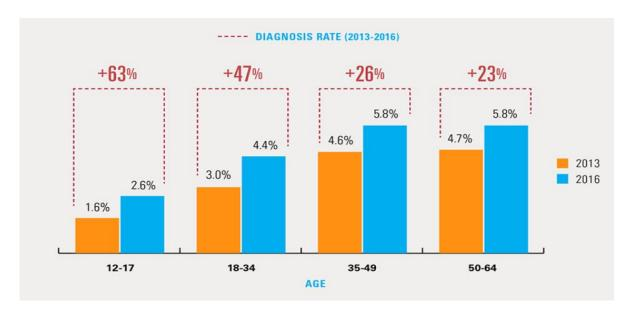
-- Munia Khan

Turner (2017) eloquently writes of his own struggle with depression secondary to media overconsumption, "My relationship with the Internet was not alleviating feelings of loneliness; it was amplifying my loneliness, bringing me to a state of frustrated depression. I felt boxed in, unable to breathe, trapped in an inescapable thought bubble of my own f*ed up, addictive desires. I conditioned myself to need constant stimulation. I couldn't read, talk, study, or play the piano — all things that I love — because it all seemed too slow, too one-note...I was always tired, yet always racing in a mad frenzy. I couldn't focus. I was anxious. I was unable to engage in solitude. My thoughts were a jumble. "

Jeffrey E. Hansen, Ph.D. - Center for Connected Living, LLC

We are, on a surface level, the most connected society that has every walked the planet. Each second, we send over 7,500 tweets, 1,394 Instagram photos, and over two million emails and view over 119,000 YouTube videos (Internet Live Stats, website, www.internetlivestats.com). Americans send 69,000 texts a second, which translates to over six billion texts sent out in the US daily. Paradoxically, the more connected we think we are with the façade of the Internet, the more disconnected and depressed we actually become. As Johann Hari (2015) said in a Ted Talk, "We are the most disconnected society that has ever been, surely." Dr. Jean Twenge, a San Diego State University professor and the author of her compelling book, Generation Me, analyzed the data from approximately six million teens and adults in the US and concluded that self-reported depression has increased markedly since the 1980s. She found that teens, in particular, are 74 percent more likely to exhibit difficulty sleeping and are twice more likely to seek help from a mental health professional (Twenge, 2014). Farchian (2016) reported that people are ten times more likely to suffer from depression today that in post-WWII, with women and teenage girls more than doubly prone toward depression than men.

A 2018 study conducted by Blue Cross and Blue Shield study revealed that that the highest rate of growth in depression has occurred in the youngest and the most digitally connected age bracket (see chart below). "The most dramatic rise in major depression diagnosis is among those under 35 years of age. Between 2013 and 2016 diagnoses increased 63 percent among adolescents and 47 percent among millennials. Gender differences among millennials were similar but among adolescents there was a 65 percent increase for girls compared to a 47 percent rise for boys" (Blue Cross and Blue Shield, 2018).

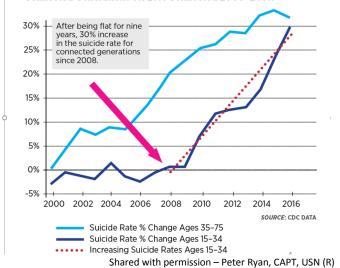


The CDC recently reported that the suicide rate among the "Most Digitally Connected Generations" has increased at an alarming rate in the last 10 years after being flat for nine years. This 30% increase in suicide correlates with the advent of the smart phone (see graph below).

Jeffrey E. Hansen, Ph.D. - Center for Connected Living, LLC

US Suicide Statistics

After being flat for a decade, the age brackets from 15-34 fared much worse beginning around 2008. U.S. Suicide Rates % Change: Comparison of Most Digitally Connected Generations vs. Less Connected 2000–2016.



Kardaras (2016) cites the following concerning statistics:

- A 1998 study at Carnegie Mellon University found that Web use over a two-year period was correlated with increased depression, feelings of loneliness, and a loss of "real-world" friends
- A 2012 Missouri State University study of 216 students revealed that 30 percent of Internet users showed signs of depression and that the depressed kids were more intense Web
- A 2014 study looked at 2,293 seventh-graders and found that Internet addiction led to increased depression, hostility, and anxiety.
- A 2014 study conducted in Pakistan with 300 graduate students found a positive correlation between Internet addiction and depression and anxiety.
- A 2006 Korean study involving 1,573 high school students found a correlation with Internet addiction, depression, and thoughts of suicide.

Recently, the term **Facebook Depression** has emerged – namely, the more "friends" one has on Facebook, the higher the likelihood of depressive symptoms (Kardaras, 2016). Kardaras (2016) notes that this is a double whammy in that the more time spent on social media and the more texting that an individual engages in, the higher the probability of both depression and a media addiction as well, which in turn, only increases a sense of isolation and disconnection from healthy living. Kardaras (2016) cites a Case Western Reserve University School of Medicine study that "hypernetworkers" were prone toward (Pederson, 2015):

- Higher rates of depression
- Increase substance abuse
- Poor sleep
- Greater reported stress
- Poor academic performance
- Higher rates of suicide

Jeffrey E. Hansen, Ph.D. - Center for Connected Living, LLC

- 69 percent more likely to have sex
- 60 percent more likely to report four or more sexual partners
- 84 percent more likely to have used illegal drugs
- 94 percent more likely to have been in a physical fight

Psychosis:



As reported in <u>The Guardian</u> (2011), "'Gamers can't tell real-world from fantasy,' screamed the headline in the Metro on Wednesday morning. Dr. Mark Griffiths, who heads up Nottingham Trent University's International Gaming Research Unit, must have slumped back in his chair with incredulous horror when he read that.

His team had been carrying out another video game study when they discovered that many of their 42 interviewees were talking about a similar experience. Often, after playing a game for a long time, they would momentarily transfer elements of the game content, or the interface, into their real-lives, usually harmlessly.

Griffiths knew it was a common phenomenon – he'd experienced it himself playing Tetris – but it hadn't been named or categorized. So, the department came up with a term – **Game Transfer Phenomenon** – and started looking into it. The resulting report has just been published in the International Journal of Cyber Behaviour, Psychology and Learning."

Kardaras (2016) writes that hyperarousing digital imagery of interactive screens creates more of an invasive and intrusive mental assault on our psyches than do books and TV. He cites one video gamer, "I was freaked out when I went outside, and trees were round and not square like the videogame" – or of being totally consumed with and obsessed about the game: "I cannot stop thinking about Minecraft. It's ruining my life." He adds that the research of Professor Mark Griffiths and Dr. Angelica Ortiz de Gortari reveal that some gamers cannot stop thinking about games while others confuse the video game with real life. Specifically, video game playing can induce pseudo-hallucinatory-like experiences.

A few, among many examples, of game-induced psychotic behavior:

- In 2007 a Chinese boy pours gasoline on another gamer and lights him on fire and later stated
 that he had "lost himself in World of Warcraft" and believed that he had become a "fire mage"
 (Kardaras, 2016).
- In December 27, 2004 after playing World of Warcraft for 36 hours straight, a 13-year-old Chinese boy jumps to his death after leaving a note that he wanted to join his heroes (Kardaras, 2016).

Jeffrey E. Hansen, Ph.D. - Center for Connected Living, LLC

Dunckley (2015) suggests that **dopamine dysregulation** might be, in part, the underlying mechanism for screen-related psychosis. She notes that drugs and medications that increase dopamine such as stimulants are very capable of producing psychosis and, on the other hand, many of the medications used to treat psychosis block dopamine. As you will recall, gaming releases dopamine. She adds that other implicating factors could include sensory overload and the brain's inherent inability to discern a virtual environment from a real one, especially as games become increasingly vivid and lifelike.

Violent Behavior:



Kutcher (2017) notes that that there is strong and compelling evidence that playing violent video games (which represents at least 60 percent of video games sales) leads to aggressive behavior in children and adolescents. He cites a very intensive meta-analysis of 381 studies on over 130,000 participants which supported that violent video games significantly increased aggressive cognition, aggressive behavior, and physical arousal. At the same time, they decreased sensitivity to violence and social interaction. Greenfield, 2015)

In another exhaustive summary of years' worth of research cited in Kardaras (2016), Dr. Craig Anderson from Iowa State University summarized 130 research studies with more than 130,000 participants and, likewise, concluded that exposure to violent video games makes for more aggressive and less caring kids – regardless of age, sex, or culture. Dr. Anderson concluded, "We can now say with utmost confidence that regardless of research method - that is, experimental, correlational, or longitudinal - and regardless of the cultures included in this study (East and West), you get the same effects. And the effects are that exposure to violent video games increases the likelihood of aggressive behavior in either short-term or long-term contexts (Anderson et al, 2010).

Greenfield (2015) notes that gaming is associated with less activity from a region in the brain which is involved in emotionally charged memory; namely, the **amygdala**. Dunckley (2015) notes that one of the reasons for the increase in aggressive behavior secondary to violent gaming is due to the blunting of our mental and physiological aversion to violence, be it real or virtual. She adds that studies of violent video games have clearly documented desensitization by measuring brain, cardiovascular, skin, and empathy responses (Engelhardt, C. et al., 2011, Bartholow et al., 2006).

Brain imaging research at the Indiana School of Medicine (2011) revealed a direct relationship between playing violent video games and quantifiable brain changes involving "less activation in certain frontal brain regions (regions that control aggression, self-control, and emotion) following one week of playing violent video games. This led researcher Dr. Wang to conclude, "These findings indicate that violent video game play has long-term effects on brain functions. These effects may translate into behavioral changes over longer periods of game play."

Jeffrey E. Hansen, Ph.D. - Center for Connected Living, LLC

As Kardaras (2016) notes, "People with compromised frontal brain regions tend to be much more impulsive and potentially aggressive; this, in turn, helps us to understand from a neurological perspective what those aggression studies were showing." Not only does aggression get worse in the short term, but prolonged exposure over the course of many years only adds salt to the wound.

As noted by Kardaras (2016), the most horrific example of this issue is that of the **Sandy Hook Elementary School mass shooting** involving the infamous 20-year-old **Adam Lanza** on December 14,
2012 in Newtown, Connecticut, who fatally shot 20 innocent children between the ages of six and seven and six adult staff members. It has been estimated that by the time Lanza was 17, he had racked up 83,000 online kills and 22,000 head shots. He had been obsessed with "World of Warcraft, Combat Arms, Call of Duty, and Modern Warfare 2," multiplayer first-person shooter games. In Modern Warfare 2, Lanza became an undercover CIA agent who joined a group of Russian terrorists at an airport with the aim of killing unarmed civilians, to include women and children. Finally, according the Connecticut attorney general's report, Lanza had a little-known game called "School Shooter" on his hard drive and in that game the shooter goes from classroom to classroom killing children and teachers before committing suicide, which sadly mirrors what Adam Lanza ultimately did. Although this young man was clearly mentally disturbed in a profound way even without video gaming, one can only speculate that violent video gaming only added to the already burning fire in his twisted and psychopathic mind.

Emotional/Social Development:



Look, the brain of a child is shaped by the interactions they have with their parents – that's just absolutely clear. We need to be in the physical and relational world before we reduced it down to screens.

-- Dan Siegel, Child Psychiatrist and Author.

We know that in order for children to develop optimally, they need lots and lots of the following (Dunckley 2015):

- Several hours of unstructured play each day to appropriately stimulate and integrate sensory pathways
- Secure attachment and bonding to caregivers
- Lots of touch
- Varying levels of environmental stimulation which support calm alertness during the day and good sleep at night
- Conversations with adults
- Contact with nature

Jeffrey E. Hansen, Ph.D. - Center for Connected Living, LLC

• Creative outlets such as dance, music, and art

Children who spend excessive amounts of time with their face planted in front of screens have less time experiencing and absorbing these things. In addition, excessive screen-time overstimulates the visual and auditory systems which makes it difficult to filter relevant from not-relevant stimuli. Dunckley (2015) adds that since long-term brain development is impacted by neglect more than any other factor that any lessening of bonding time is reason for concern (Strathearn, 2011). It has been shown that reductions in deep touch can cause children to be restless and seek out deep sensory input in turn to include hitting, squeezing, and pushing (Dunckley, 2015).

Kersting (2016) defines Emotional Intelligence (EQ) as the ability to use, understand, and manage our emotions in a positive, healthy, and productive way and notes that EQ helps us communicate effectively, empathize with others, and conquer the many challenges in life. Studies have revealed that EQ is, in fact, twice as important to superior leadership as compared to IQ.

Goleman (2016) developed a "mixed model" for emotional intelligence with five main dimensions:

- <u>Self-Awareness</u>: The ability to know your own feelings. This means that you are aware of your emotional triggers and have an ability to deal with them.
- <u>Self-Management</u>: This involves the ability to keep your emotions in check when they start to ramp up and become problematic or disruptive.
- <u>Motivation</u>: Most people are motivated by external/outside events such as money. Emotionally intelligent people are more internally/intrinsically motivated (i.e., internal peace or a sense of pride for doing the right thing).
- <u>Empathy</u>: Empathy involves the ability to appreciate and support the feelings of someone else by responding appropriately to their situation and feelings. This will often lead the person to suspend the needs/feelings of oneself in support of the needs/feelings of another.
- <u>Social Skills</u>: This involves, among other things, the ability to deal with others in that you are able to find a common ground with other people. It involves the ability to negotiate, problem-solve, and compromise.

The evidence is mounting that excessive media consumption impacts negatively on social/emotional development. Kersting (2016) points out that kids are much more emotionally fragile than they used to be. Peter Gray, a research professor at Boston College, writes that faculty across the country have reported that today's students are much more fragile emotionally and that they lack resilience. Students are having more emotional crises and are seeking help for typically minor problems with basic life. He noted, for example, that one college student sought professional counseling for being called a "bitch" and another because she saw a mouse in her apartment (Gray, 2015).

Gray (2015) noted the following trends in college students:

- Students are needier and less resilient.
- Students are increasingly afraid to fail, and they do not take risks. Failure is perceived as catastrophic and totally unacceptable.
- Faculty, especially younger ones, feel extreme pressure to give into student wishes in fear of getting low ratings from students.

Jeffrey E. Hansen, Ph.D. - Center for Connected Living, LLC

 Students email faculty about increasingly trivial matters and become demanding about wanting prompt replies.

Kersting (2016) speculates that students who spend hours and hours on social media and technology are conditioned, at least in part, to "live" into the above-mentioned trends. He adds that the same area of the brain that is affected by multitasking is also the area that is responsible for managing emotions. According to Nash (2013) "A strong emotional intelligence equals a healthy cerebral cortex, the frontal part of the brain that is responsible for executive functions." When a message comes to the brain, it first goes to the emotional center of the brain, the amygdala. An efficient brain will then send that particular message to the cerebral cortex, which subsequently decides what should be done with the information at hand. People who have poor or low emotional intelligence tend to have a weak connection between the emotional part of the brain, the amygdala, and the thinking part of the brain, the cerebral cortex (Kersting, 2016).

Twenge (2017) in her most recent book, *iGen: Why Today's Super-Connected Kids Are Growing Up Less Rebellious, More Tolerant, Less Happy – and Completely Unprepared for Adulthood,* analyzed four large, nationally representative studies of over 11 million Americans since the 1960s and identified several important trends among children who have only known life with the internet which she calls *i'Gen'ers*. Specifically, I'Gen'ers:

- Are more insecure
- Evidence a significant decline in person-to-person interaction
- Are obsessed with safety
- Are insecure about income and their ability to make it in the world
- Tend to extend their childhood
- Are ill-prepared for adulthood
- Are less happy
- Are more tolerant and less rebellious

Kersting (2016) points out that EQ is not something that we are born with and that it can only be learned by observing voices, body posture/language, and/or facial expressions. You must have direct face-to-face 3D interaction or connection with other people as opposed to 2D face-to-screen interaction. Nass (2013) writes that this learning starts at infancy and that it is not an easy thing to acquire. It was much easier for previous generations to build a strong EQ because they had so much more face-to-face interaction. If a child is spending hours and hours of the day in electronic distraction, not only is he/she dysregulating the brain, he/she is not getting sufficient daily exposure to develop the neuropathway substrate for effective social development.

Brain imaging studies indeed indicate that gaming addiction damages the insula, an area of the brain that has been specifically involved in empathy (Weng, et al., 2012; Suzuki, 2012). Empathy is the ability to resonate with another person's state of mind and actually feel what they are feeling.

Dunckley (2015) notes that the more a child spends behind a screen, the more socially anxious or inept s/he becomes which creates a self-perpetuating spiral in socially anxious children, in particular. She adds that in past generations the strong desire to belong to a social group during adolescence tended to override resistance to social interactions which would decrease over time as a result of practice. Sadly, the trend today is to not push socially anxious children and teens to practice face-to-face interaction as

Jeffrey E. Hansen, Ph.D. - Center for Connected Living, LLC

much as in the past as much of their social needs can seemingly be met online. Over time, then, many of these children get worse. They cannot make eye contact as they find it aversive, they cannot hold a conversation, they cannot read nonverbal cues, they shake hands like a "dead fish," they act much younger than their chronological age, they fear talking on the phone, they cannot maintain a topic of conversation for any length of time, they lack empathy, they are unable to initiate connection with another, they cannot talk about matters outside of their own interests, and their facial expressions are off-the-mark if not outright bizarre. As such, many of them face a questionable future at best.

Part Three – A Few Positives:

To be fair, there are some benefits from technology use as nicely summarized by Dr. Philip Zimbardo in his excellent book, *Man Interrupted* (Zimbardo, 2016):

- When video games go well, they can provide stimulating environment for learning, triumph, and offer some social bonding.
- Players in MMORPG (Massively multiplayer online role-playing games) can develop reputations which allow them to build trust with players, which is oftentimes difficult for them to acquire in the "real world."
- Positive gaming can also take the form of learning and/or training programs which can have "real world" impacts – for example:
 - Jane McGonigial's World without Oil helped people become engaged in promoting real changes in people's attitudes about possible oil crises
 - The game *Foldit* is a protein designing game which has helped scientists solve problems related to HIV that had puzzled them for years.
- Xbox and Nintendo Wii encourage and promote exercise in certain programs.
- Directing attention toward a virtual world can be a very good thing even therapeutic. For
 example, researchers at the University of Washington and Loyola University have found that
 burn patients who played video games were oftentimes distracted from and experienced less
 pain than when they were not distracted. In fact, MRI studies confirmed that being in a virtual
 world actually decreased the amount of pain-related activity in the brain.
- It has been suggested that fluid intelligence can improve with gaming. For example, the military has reported that soldiers who are gamers score 10 to 20 percent higher in perceptual and cognitive ability (Freeman, 2015, cited in Zimbardo, 2016).
- Surgeons who play video games for at last three hours per week have been shown to make fewer surgical errors on more advanced surgeries and performed faster that the control group (Dobnik, 2004, cited in Zimbardo, 2016).
- Young men who play single-player video games in moderation (between once a month and most days a week but not every day) have been shown to perform better in math, reading, science, and problem-solving as compared to students who never or almost never play, but those who play collaborative online games do worse that those who don't play at all (ABC of Gender Equality in Education, cited in Zimbardo, 2016).

Jeffrey E. Hansen, Ph.D. - Center for Connected Living, LLC

Part Four - Treatment - How do we Fix this and Save our Children?



"The opposite of addiction is not sobriety; the opposite of addiction is connection."

-- Johann Hari (2015)

There are four **essential components** to the treatment of media addiction:

- 1. Connection to Healthy Living
- 2. Detox
- 3. Rules for reintegration of media Media contract
- 4. Safety guards/monitoring and support

<u>Treatment - Connection to Healthy Living:</u>



In the 1960's, well-known psychologist B.F. Skinner conducted a series of studies involving rats in what became known as **Skinner Boxes**. In these experiments the rats were frequently starved and isolated and were then able to get tiny pellets of food as long as they pushed a little lever on inside of the Skinner Box over and over. In ensuing addiction studies these rats would be tethered to the box's ceiling with a surgically implanted needle which extended to the rats' jugular vein and each time the rats pushed the lever, they would get a small morphine drip into their brain. The result of these rather barbaric and cruel studies was that the rats became hopelessly addicted which led Skinner and his colleagues to conclude that the power of the addiction was solely in the drug itself.

A decade later, a Canadian researcher, Dr. Bruce Alexander, became very skeptical of this research given that not all people who take a drug will become addicted to it. Being aware that rats in their natural habitat, like people, are powerfully social, Alexander wondered if the Skinner experiments were merely indicating that isolated rats are more likely to become addicted than non-isolated rats. With this premise in mind, Alexander and his research team developed an experiment with two groups of rats, each having free access to drug water; with one group being kept in isolation similar to the Skinner Box experiments and the other group consisting of several rats together in large open areas filled with fun

Jeffrey E. Hansen, Ph.D. - Center for Connected Living, LLC

things that rats love such as loads of food, platforms for climbing, running wheels, and tin cans to hide in. Happily, for the second group, it was co-ed and the rats were free to have sex, which they apparently enjoy similar to humans. The second group setting eventually came to be affectionately known as the Rat Park. The results were stunning; the isolated rats in the Skinner Boxes became total addicts and the rats in the open and enjoyable spaces of the Rat Park never became addicted, in fact, most of them never even touched the morphine water at all. Alexander eventually came to the conclusion that addiction was less about the pull of the drug but was more about the condition of the life of rat; specifically, without connection and socialization a rat is more susceptible to addiction. Moreover, he surmised, "People do not have to be put into cages to become addicted – but is there a sense in which people who become addicted actually feel 'caged?'. The view from Rat Park is that today's flood of addiction is occurring because our hyperindividualistic, hypercompetitive, frantic, crisis-ridden society make most people feel socially and culturally isolated...They find temporary relief in addiction to drugs or any of a thousand other habits (such as media – emphasis mine) and pursuits because addiction allows them to escape from their feelings, to deaden their senses, and to experience an addictive lifestyle as a substitute for a full life" (Alexander, 2010). Alexander later adds, "Addiction is not about your chemical hooks, it is about your cage, it is an adaptation to your environment."





Skinner Box

Rat Park

Hari (2015) in a TED talk on addiction in which he described a new way of looking at addiction that emphasizes the value of **connection** with references to the Rat Park research stated, "I've been talking about how disconnection is the major driver of addiction, and it's weird to say (addiction has) grown, because we're the most disconnected society that's ever been, surely." He adds, "Addiction is about bonding. If you can't do it with people, you will do it with a substance. Now that might be gambling, that might be media, that might be cocaine, that might be cannabis; you will bond to something because that is our nature. That's what we want as human beings."

Kardaras (2016) posits (and I totally agree) that according to this perspective, today's epidemic of media overconsumption is less about screens and much more a function of the unhealthy society in which our children are growing up. This being the case, it has substantial implications for treatment. "Unplugging" our children is not sufficient in and of itself. Rather, children need to then be "plugged into" alternatives. In short, we have to "connect" them into a meaningful and fulfilled life and lifestyle.

So, as we look toward solutions to getting our children's media consumption under control, we must have a template for what healthy living looks like. One of the most influential books that I have found to address this issue is the groundbreaking book, *Lost Connections* by Johann Hari (2018). In this book

Jeffrey E. Hansen, Ph.D. - Center for Connected Living, LLC

award-winning journalist and critical thinker, Johann Hari, who suffered from depression since he was a child, set out on a three-year journey around the world to seek answers to his own depression. He talked with psychiatrists, epidemiologists, neurologists, neuroscientists, social scientists, and many other disciplines around the globe and also explored different cultures and how they fared with these issues. In addition, he conducted a comprehensive review of the literature. He concluded that much of what we have been led to believe about the genesis and treatment of depression and anxiety is totally wrong. He determined that in many, if not most cases, depression and anxiety are the result of crucial and growing problems with the way we are living our lives. He discovered that there are nine underlying causes of these problem which are summarized as follows (Hari, 2018):

Cause One - Disconnection from Meaningful Work:



For children and teens meaningful work involves school, responsibilities in the home, and possibly a part-time job. Hari (2018) noted that the polling company Gallup conducted the most comprehensive study to date on work satisfaction/dissatisfaction between 2011 and 2012 to determine how people across the world felt about their work. Of the millions of workers across 142 countries, Gallop determined that only 13 percent reported that they were "engaged" with their work (Davies, 2016). On the other hand, 63 percent were "not engaged" - meaning no passion in one's work. Finally, 24 percent were "actively disengaged" - which translates to acting-out their unhappiness. In sum, twice as many people hate their jobs as love their jobs. In an effort the better understand high rates of depression and suicide in civil servants, investigators determined that a lack of control and little connection between effort and reward were highly predictive (Marmot et al., 2002).

The above study suggests that as we wean our children from excessive media use, we need to help them develop a sense of empowerment, purpose, and accomplishment in what they do. So, allow them to choose between chores when appropriate and ensure that they receive positive feedback for a job well-done (this does not always have to be monetary). Far too often, parents are placating their children, doing their homework for them, and not allowing them to hence enjoy pride in a job well-accomplished (Marmot et al., 2002).

<u>Cause Two – Disconnection from Meaningful People:</u>



Dr. John Cacioppo (2006, 2008, 1010), a neuroscience researcher, studied the impact that loneliness has on health. He and his colleagues determined that loneliness causes **cortisol** levels to go through the roof

Jeffrey E. Hansen, Ph.D. - Center for Connected Living, LLC

– as much as that caused by some of the most disturbing things that can ever happen in your life. As Hari (2018) summarizes Cacioppo's research, "Becoming acutely lonely, the experiment(s) found, was as stressful as experiencing a physical attack." Another researcher, Lisa Bergman, followed both isolated and highly connected people over nine years and found that isolated people were two to three times more likely to die during lonely periods and that, specifically, almost everything during lonely periods becomes more fatal for lonely people to include heart disease, cancer, and respiratory problems (Pinker, 2015). In short, loneliness can be deadly (Monbiot, 2014). In addition, research conducted by Cacioppo et al. (2010) conducted a five-year longitudinal study which showed that loneliness is not merely the result of depression but indeed leads to depression as well. In this study, he found that on a measure of 0 percent loneliness to 100 percent loneliness that moving from 50 percent lonely to just 65 percent lonely increases your chances of becoming depressed by eight times. He concluded that loneliness is causing a significant amount of depression and anxiety in our society. In a Ted Talk presentation, Cacioppo (2013) reported a rather shocking meta-analysis study of over 100,000 participants which found increased risks of dying early due to the following:

Air pollution: 5% increased risk of dying early

Obesity: 20% risk of dying early
Alcoholism: 30% risk of dying early
Loneliness: 45% risk of dying early

A 2018 study conducted by Cigna (see diagram below) revealed that compared to older generations, the youngest is the loneliest generation ever (Cigna, 2018).

2018 CIGNA Study

YOUNGER GENERATIONS ARE LONELIER THAN OLDER GENERATIONS 48.3 45.3 45.1 42.4 38.6 Gen Z Millennials Gen X Boomers Greatest The youngest and most connected are the loneliest.

Shared with permission - Peter Ryan, CAPT, USN (R)

The implications of this research are clear; specifically, it is our job to ensure that our children are not isolating themselves excessively but are instead encouraged to connect in positive peer relationships as well as in positive family relationships. This should not be optional – get them out of their bat cave.

Jeffrey E. Hansen, Ph.D. - Center for Connected Living, LLC

<u>Cause Three – Disconnection from Meaningful Values:</u>



Hari (2018) notes that an American psychologist Tim Kasser has spent much of his professional career investigating the impact that values have on our emotional and physical health. He specifically researched what philosophers had been suggesting for thousands of years - that if you overvalue money and possessions or if you think about life mainly in terms of how you look to other people, you will be unhappy (Belk, 1983). Kasser's research specifically determined that the more materialistic you are, the more likely you are to score higher on measures of depression. In his studies, materialistic people were having a tougher time with life in general. They tended to be sicker and angrier. "Something about a strong desire for materialistic pursuits," Kasser wrote, "actually affected the participants' day-to-day-lives" (Kasser, 2002). Hari (2018) notes that materialistic values which tell us to spend our way to happiness look like real values, yet they don't give us what we need from values, namely, a path toward a satisfying and fulfilled life and instead fill us with "psychological toxins" which can distort our minds.

In my family therapy sessions with media addicted kids, I ask parents to define, evaluate, and clarify their family values and additionally determine what their **family name** stands for. In addition, I sometimes give them the assignment of developing a family *Coat of Arms*. Sadly, there is far too little discussion about family and personal values these days. Good values are like a compass that helps keep us on a "true north" path toward healthy living.

Cause Four – Disconnection from Childhood Trauma:

In the mid-1980's, Dr. Vincent Felitti was commissioned by Kaiser Permanente to explore the issues of obesity, as nothing this hospital group was doing helped put a dent in improving this epidemic. His research led him to explore the impact of what he called the **Adverse Childhood Experiences (ACE)** Study (Felitti et al., 2014). In this study, people were asked about ten different categories of horrible things that happened to them when they were children to include abuse, neglect, etc. The results indicated that for every category of traumatic experience you had as a child, you were dramatically more likely to be depressed as an adult. If you had six categories of traumatic events, you were five times more likely to become depressed and if you had seven categories, you were an astounding 3,100 percent more likely to commit suicide as an adult (Felitti et al., 2014; Felitti 2004). Somewhat surprising, emotional abuse was more likely to cause depression than any other kind of trauma – even sexual abuse. This suggests that the kind of treatment children receive from parents is a tremendously powerful predictor of positive outcome and when that trust is broken, devastation surely ensues.

It has been my clinical experience that the more disrupted children's lives have been, not only will they be more likely to evidence emotional problems and disruptive behavior, but they are much more likely

Jeffrey E. Hansen, Ph.D. - Center for Connected Living, LLC

to retreat into media to escape the pain. The implications are obvious; we, as parents, need to be vigilant and hopefully protect our children from significant adverse child experiences/trauma in the first place, but if they sadly do occur, we must provide our children the help and guidance to promote healing. Too often, when all is quiet and unrecognized traumatized children are seemingly happy - as they are all too often absorbed by their media, we assume that all is okay when, in reality, there is a storm brewing beneath that will only surface to bring devastation to what could have been an otherwise happy and fulfilled life if only the adverse experience had been identified and help rendered. As Johann Hari (2018) put it, "There's a house fire inside many of us."

<u>Cause Five – Disconnection from Status and Respect</u>:

Robert Sapolsky's baboon research revealed that baboons with the lowest status must compulsively show that they know that they are defeated, and they do this by making subordinate gestures — lowering their heads, crawling on their bellies, etc. Moreover, when a baboon is looking and acting this way and when no one is showing him any respect, he will look a lot like a depressed person in that he will keep his head down, he will not want to move, he will lose his appetite and all energy, and when someone comes near him, he will pull away (Sapolsky, 2002). Sapolsky subsequently determined that depressed humans are flooded with the same stress hormone, namely cortisol, that low-ranking baboons experience and that the same constellation of changes in the brain and pituitary and adrenal glands also occur (Sapolsky, 1992).

As noted earlier in this paper, spending much of the day in media does not afford our children the necessary time and experience to build real **3D relationships** nor do they develop competence in a world that will ask much of them and, as a result, they will lose "status and respect," not only of others but they will also lose **self**-respect and **self**-confidence. We need to ensure that as our children are unplugging in order to develop those necessary skills. As Twenge (2006) in her book, *Generation Me*, astutely pointed out, self-esteem is not based on air, but on mastery and real-world competence.

Cause Six: Disconnection from the Natural World:

Our children no longer learn how to read
the great Book of Nature
From their own direct experience or how to interact creatively
with the seasonal transformations of the planet.
They seldom learn where their water comes from or where it goes.
We no longer coordinate our human celebration with
the great liturgy of the heavens.

--Wendell Berry



Jeffrey E. Hansen, Ph.D. - Center for Connected Living, LLC

Chilean primatologist, Isabel Behncke, has spent much of her professional career studying the behavior of chimpanzees and Bonobos in both the wild and in captivity. She noted that Bonobos in the wild can become sad or depressed but there is a limit to how far they will go. However, in captivity Bonobos often become so deeply depressed to the point that they will scratch themselves until thy bleed and can develop tics or start to rock obsessively whereas in their natural habitat, these behaviors are never observed (interview with Isabel Behncke cited in Hari, 2018). Elephants in captivity will often grind their tusks- which is a source of pride – against the walls to the point that they become stumps and some elephants in captivity are so traumatized that they will actually sleep upright for years; all behaviors that are never seen in captivity (Sutherland, 2014). Isabel Behncke postulated that, similar to the animal world, we too, are more prone toward depression when we starve ourselves from connection to the natural world (interview with Isabel Behncke cited in Hari, 2018). Berman (2012) conducted a study that asked city dwellers to simply take walks in nature and then tested their mood and concentration and predictably found that everyone reported feeling better and noted improved concentration and, most interesting, previously depressed people reported five times greater improvement than non-depressed people. The scientific evidence is very clear that exercise indeed improves depression and anxiety (Strohle, 2009); however, getting out and exercising out-of-doors has even better rewards. For example, Gilbert (2009) reported that both people who run on treadmills in the gym and people who run in nature show a reduction in depression; however, this is significantly higher for people who run in nature.

Richard Louv who coined the term **Nature Deficit Disorder** wrote that humans are hard-wired for a genuine nature connection. Louv believes that the exponential increase in emotional and psychological problems in kids today are all related to an erosion of their connection with nature and immersion into the digital world (Louv, 2005). We need to ensure that our children are unplugging and going outside to bond with nature, play, and reap the benefits of exercise. Doing this in a social context is even better. As Kardaras (2016) reports, some programs have very successfully implemented "wilderness therapy" for troubled teens with addiction and/or behavioral problems. These programs have tended to have higher success rates than traditional programs (DeAngelis, 2013). Kardaras (2016) has developed an innovative, experientially-based tech addiction program called Hamptons Discovery where kids and teens struggling with tech addiction, substance and/or emotional or behavioral problems can address their issues on the water where they cooperatively learn to fish and maintain their boat.

Cause Seven – Disconnection from a Hopeful and Secure Future:



Hari (2018) notes that as Native Americans were stripped of their identities, they lost their connection to the future, they became increasingly depressed, and then often resorted to alcohol abuse which resulted in addiction. I would conjecture that as our children lose connection with their true identities, not only within their families, but within their culture, they will further retreat to media in hopes of cultivating an identity. Sadly, the cyber-world cannot fill this need and only perpetuates a sense of

Jeffrey E. Hansen, Ph.D. - Center for Connected Living, LLC

disconnection, loneliness, and feelings of despair about a probable insecure future. We need to ensure that our children have hope for what lies ahead and that life has purpose and meaning. This can only happen when living a connected life.

<u>Cause Eight – Disconnection from Faith (emphasis mine):</u>



"Man is not destroyed by suffering; he is destroyed by suffering without meaning"
--Victor Frankl

Although not specifically mentioned by Hari (2018), I believe that faith can be fundamentally important. Observational studies suggest that people who have regular spiritual practices tend to live longer (Strawbridge et al., 1997). Another research study investigated 1700 older adults and found that those who attended church were half as likely to have elevated levels of IL-6interleukin (IL)-6 which has been associated with an increased incidence of disease. These authors concluded that religious commitment may improve stress control by affording better coping mechanisms, richer social support, and the strength of personal values and worldview (Koenig et al., 1997). Spirituality is an essential part of the "existential domain" as measured in quality-of-life scores. Positive reports on those measures, i.e., a meaningful personal existence, fulfillment of life goals, and a feeling that life to that point had been worthwhile, correlate with a good quality of life for patients with advanced disease (Cohen et al., 1995).

It has been my observation in almost 35 years of practice that children who have some type of meaningful faith tend to be more resilient as well as more able to see the big picture when facing struggles or crises. The reader is encouraged to read Dr. Andy Doan's brave and candid book, *Hooked on Games*, which details how faith saved him from devastating media addiction that almost destroyed his life and his family.

Children grow well when their parents are growing well.
--W. D. Wall

Before treatment for media addiction is begun, parents need to look to themselves and examine their own media habits, as many parents are overconsuming media also or are flat-out addicted themselves. If an overconsuming parent is not willing to first address and bring their own use under control, any intervention they attempt to implement for their children is possibly doomed to failure out of the starting gate. Dr. Palladino (2015) asks parents to remember that the brain, especially the child brain, is built on mimicry. Scientists have amply studied what common sense tells us: That children learn by watching. For example, the research on imitative behavior started in the 1960 when psychologist Albert Bandura conducted his famous **Bobo doll** experiments (for the uninitiated, a Bobo doll is an inflatable clown-like figure which has weight at the bottom so that when the poor thing is punched, it rights itself

Jeffrey E. Hansen, Ph.D. - Center for Connected Living, LLC

up immediately, so it can take another punch). In Bandura's research, children were observed individually through a one-way mirror. First, a child was left to play with toys in one corner of a room and in another corner, an adult, who was also surrounded by toys, displayed aggression or indifference to the Bobo doll. The child was then taken to another room with toys to now include a Bobo doll. Not surprising, the child who had been in a room with an adult who had been aggressive to the doll displayed much more aggression to the Bobo doll than children who had been previously placed with the "peaceful" adult (Bandura et al., 1961). Palladino (2015) notes that behavioral scientists call this "social learning" and more than forty years later, thanks to advances in neuroscience and technology, the underlying mechanism of this has been identified, namely mirror neurons. (Rizzolatti et al., 2004). Mirror neurons fire specifically when you perform and action and when you observe the same action performed. When we imitate each other's body language, mirror neurons fire up. In short, mirror neurons explain why it is easier for your child to refrain from media if you, too are refraining from yours. Your decisions will directly influence your child's digital habits, be they good or terrible.

For kids who have been too deeply pulled into the Matrix or as Trekkies would say, assimilated into the Borg Collective, some form of **Digital Detox** must happen before any healthy relationship with media can be re-established. Dunckley (2015) recommends in her **Reset Program** an abrupt/cold turkey threeweek media fast with no access to interactive media. On the other hand, Kardaras (2016) recommends, and I agree, a gradual tapering off of media followed by a four-week detox in an effort to avoid explosive episodes that are often triggered when addicts abruptly start detox.

Treatment - Detox:




- 1. <u>Get your own media use under control before you begin</u>. It will possibly fail if you don't. Remember mirror neurons, i.e., as they say, "Monkey see, monkey do." In this light, I would strongly suggest that you consider doing a digital detox along with your child.
- 2. Explain to your child the rationale for intervention. Be confident, yet kind. Remember that for many kids, electronics have been tantamount to an additional organ and removing it can feel like a surgery without anesthesia. Moreover, many children have never lived without media and will find it hard to even contemplate living without it even though the media detox is only four weeks long. In short, expect your child to protest, or even possibly have a complete nuclear meltdown over the prospect. It might be appropriate to share in a distilled form relevant content of this paper to your child. Moreover, many teens should be afforded the opportunity to read this paper. I would not force the issue, however, it they show little interest.
- 3. Ask for your child's cooperation but not permission. You are the parent so be the parent.

Jeffrey E. Hansen, Ph.D. - Center for Connected Living, LLC

- 4. <u>Set up a start date and schedule</u>. Many people find Mondays the best time to start as weekends are typically when there is more downtime and thus are often the most difficult times to start. This way, you will already be five days into digital detox by the time the weekend comes around.
- 5. <u>Perform a complete **clean sweep** of your child's room</u>. Remove **all** electronics with the exception of possibly a radio.
- 6. <u>TV time</u>. Although I recommend that TV viewing be included in digital detox, if you feel that this would be best, I suggest that TV time be limited to family viewing only with a maximum of one hour per day.
- 7. Obtain toys, games, and activities to fill in the void of not having screen-time. Ensure that you are giving your child more access to games and activities. On the other hand, don't worry about filling every minute of his/her time with these activities. It is okay for a child to be bored as this promotes creativity, a diminishing quality in many media-addicted children.
- 8. Increase connection with friends and family members. Remember that increased connection with family members and parents during detox is extremely important. I strongly recommend fun one-on-one time with your child each day. Kersting (2016) noted that studies have shown that children who regularly eat dinner together with their families evidence significantly less atrisk behavior, are less likely to develop mental health problems and disorders, and are much more likely to do better in school. Please ensure that the TV is off and no one in the household brings any media to the table. Finally, never let your child eat alone in his/her room. Eating should be a social event.
- 9. Have your child surrender his/her cell phone during digital detox. This will be the hardest thing for many teens. If having access to a phone is absolutely necessary, possibly for safety reasons, purchase a phone that has no access to the Internet and is not capable of texting. A second alternative is to disable texting and Internet functions on their smartphone, but this is much less desirable.
- 10. Secure access to the Internet on the family computer and any handheld devices that the parent might have. If not done, most kids worth any grain of salt will conduct covert operations and will find a way to get their electronic cocaine. Remember that many kids and teens are a heck of a lot smarter about this stuff than we are.
- 11. <u>Get your kid outside and connecting with nature</u>. As noted above, nature is medicine to an over-aroused brain.
- 12. Get your kid exercising. For some kids this will be natural, but for many others, extremely difficult as an alarming number of children get virtually no exercise at all and are very out of shape. The extent that the exercise is fun and/or is an activity that your child actually likes is a win for everyone.
- 13. Once you have completed the digital detox, it will be critical that you determine how much media will be allowed. Otherwise, things will definitely drift back to the same old patterns and you will be back to square one. This is otherwise known as gravitation toward the mean. I

Jeffrey E. Hansen, Ph.D. - Center for Connected Living, LLC

recommend that a **Media Contract** be implemented to keep everybody honest and on the same page such as the one cited Kutcher (2017) but significantly modified – included at the end of this paper.



Treatment – Safety Guards/Monitoring and Support:



Consider resources as suggested and summarized by Kutcher (2017) to help control/monitor access of content as well as supportive websites such as:

- <u>www.commonsensemedia.com</u> This site offers objective ratings and suggestions for all types of media. This is an excellent resource!
- <u>www.familysafemedia.com</u> This site offers hardware for limiting access regarding both time and content. Hardware looks a little dated. The cost is about \$69.
- <u>www.getscreen.com</u> These purposes to allow parents to monitor and set individual controls on all digital devices in the family, including setting time limits on television and video games. Connects to a smartphone and costs around \$99.
- www.TimeTimer.com This site offers highly visible and easy to set timers.
- www.KidsBehavioralNerology.com This is Kutcher's website which contains information about many of the children who are particularly vulnerable to excessive screen-time such as children with ADHD and ASD. Also available are updated summaries of the American Academy of Pediatrics' media recommendations for children.
- https://meetcircle.com/ This device works with your home Wi-Fi and allows you to manage every connected device on your home network, both wireless and hard-wired and does not require any software on them. Lists for about \$49.
- https://drdunckley.com/ This site offers, among other things, an excellent video of Dr.
 Dunckley's explanation of the impact of media addiction and her rationale for her media reset as well as details on how to implement the reset. Outstanding resource!
- http://www.realbattle.org/ Cofounded by Andrew Doan, MD, PhD Medical Doctor & Neuroscientist and Julie Doan, RN Mother & Family Advocate, Real Battle Ministries is a first-class, science and spiritually-based supportive website with the following mission:

Jeffrey E. Hansen, Ph.D. - Center for Connected Living, LLC

"Educate: Inform families on the mental, physical and spiritual costs of digital media overuse including developmental milestones for children, medical facts on brain health and addiction and suggestions for real life solutions. Encourage: Support families to be more informed on the critical issues of digital media overuse and addiction in their homes and to encourage support to pursue alternative meaningful activities. To encourage your child to achieve his or her gifted potential. Support: Assist parents and children wishing to limit digital media by offering practical advice for managing digital media, promoting ongoing healthy childhood development, suggesting replacement activities and non-digital media hobbies, and networking with other like-minded families." This site offers numerous links to scholarly articles and additional resources for treatment and support. It is the best supportive website I have reviewed.

https://www.olganon.org/home_ On-Line Gamers Anonymous®, founded in 2002, is a 12-step self-help group. As noted on their website, "We share our experience, strengths and hope to help and support each other recover and heal from problems resulting from excessive video game playing (gaming disorder)." This website is a "goldmine" of supportive links to numerous resources.

If in-home interventions do not improve your situation, then a referral to a professional specifically experienced in media addiction is appropriate.

For an outpatient consultation in the Olympia, Washington State area, feel free to contact me:



In more extreme cases, **residential treatment** specifically tailored to address media addiction should be considered and among the best are:

executive Officer, MSW, LICSW, ACSW, CDWF: ReSTART specializes in behavioral addictions, Internet gaming disorder, video game addiction treatment, gambling, virtual reality, augmented reality, and excessive screentime and social media use. Care plans involve an in-depth examination into the factors leading to problematic screen use. In addition to adult treatment, reSTART offers in-depth residential intervention for youth 13-18 experiencing video game addiction, Internet gaming disorder, social media addiction, excessive screentime use, and often associated problems to include academic difficulties, depression, anxiety, ADD/ADHD, learning differences, and family conflict. I have personally toured their treatment center and found the staff to be among some of most compassionate, dedicated, and well-trained professionals serving residential clients I have ever met. Their facilities are innovative and state-of-the-art. Contact Johnny Tock, MA, LMHC, Chief Admissions & Business Development Director at: Phone:

Jeffrey E. Hansen, Ph.D. - Center for Connected Living, LLC

800.682.6934, email: johnny.tock@restartlife.com, website: https://www.netaddictionrecovery.com/about-restart-tech-treatment/.

- Seahab founded by Dr. Kardaras: Seahab is an intensive experiential form of nature immersion therapy. Based on the very successful evidence-based principles of Outdoor Behavioral Healthcare (OBH), Seahab has proven to be very effective as an intensive intervention to help addicts shift out of self-destructive and toxic lifestyles. Contact Dr. Kardaras at: Cell: 47.528.8108, email: drk@omegarecovery.org, website: https://www.drkardaras.com/seahab.html.
- Launch House founded by Dr. Kardaras: Launch House offers full mental health services for adults and adolescents, including the attendant mental health and screen addiction issues that many young people face today. Services include outpatient counseling, psychiatric assessments and medication management, as well as more integrative and holistic modalities to help people meaningfully move forward in their lives. In addition, residential "digital detox" services are available for those who are overworked, overstressed, or have developed an over-dependence on screens and technology. At the Launch House's digital detox program, the overstressed client can un-plug, detox, and calm their overstimulated adrenal system by grounding themselves into more balanced and healthy lifestyle patterns. Contact Dr. Kardaras at: Cell: 347.528.8108, email: drk@omegarecovery.org, website: https://www.drkardaras.com/launch-house.html.

In conclusion, I encourage parents to be proactive and take charge. Electronic media, in itself, is not at all a bad thing if kept in a healthy balance with connected living to meaning. It is our job as parents, educators, and professionals to help this generation of children use it responsibly. We must wake up not only individually but as a society to address this need. I remain optimistic that this can be done. You have my permission to use and/or disseminate this paper as you deem appropriate with the proviso that credit to the aforementioned authors cited at the beginning of this paper is properly noted. Please feel free to contact me at leftrey.hansenphd@comcast.net for any comments, feedback, or questions. We are all in this together! Good luck.



MEDIA CONTRACT

NON-NEGOTIABLE RULES

- YOU ARE A KIND PERSON. BEING ON AN ELECTRONIC DEVICE DOESN'T CHANGE THAT. SO, TREAT OTHERS ON THE INTERNET THE SAME WAY YOU WOULD LIKE TO BE TREATED. NO CRUELTY AND NO BULLYING.
- YOU ARE A WONDERFUL PERSON JUST AS YOU ARE SO DON'T TRY TO RE-INVENT YOURSELF ON SOCIAL MEDIA. YOU DON'T HAVE TIME TO RE-INVENT YOURSELF WHILE ON SOCIAL MEDIA AND YOU DON'T HAVE TIME TO MAINTAIN BOTH A REAL-LIFE AND AN ON-SCREEN PERSONALITY.
- NEVER POST ANY TEXT OR PICTURE THAT YOU WOULDN'T WANT YOUR GRANDMOTHER OR YOUR PROSPECTIVE FUTURE EMPLOYER TO SEE.
- ALWAYS KEEP IN MIND THAT WHAT YOU POST IS PERMANENT AND THERE IS NO WAY TO DELETE IT ONCE YOU HIT THAT SEND BUTTON. ONCE IT IS OUT THERE IN CYBERSPACE, IT'S OUT THERE FOREVER AND WILL SERVE AS A CHARACTER REFERENCE FOR FUTURE EMPLOYERS AND, YES, EVEN YOUR OWN CHILDREN SOMEDAY.
- DO NOT LIVE YOUR LIFE ON YOUR PHONE. YOU DON'T HAVE TO DOCUMENT YOUR ENTIRE LIFE ON YOUR PHONE. THE MOST IMPORTANT CONVERSATION SHOULD ALWAYS BE FACE-TO-FACE.
- NO PORNOGRAPHY -EVER! THIS IS FANTASY THAT MISREPRESENTS AND CHEAPENS CARING AND COMPASSIONATE RELATIONSHIPS. WE DON'T WANT YOU TO GET YOUR INFORMATION ABOUT THESE IMPORTANT TOPICS FROM SITES AND PEOPLE WHO DON'T CARE ABOUT YOU. YOU CAN ALWAYS COME TO US WITH QUESTIONS ABOUT SEXUALITY. IF YOU CAN'T DO THAT, WE WILL MAKE ARRANGEMENTS FOR YOU TO TALK CONFIDENTIALLY WITH YOUR DOCTOR OR ANOTHER PROFESSIONAL/ADULT.
- WE WILL HAVE ALL YOUR USERNAMES AND PASSWORDS TO ALL OF YOUR ACCOUNTS.
 WE RESERVE THE RIGHT TO INSTALL PARENTAL CONTROLS AND SITE BLOCKERS AND MUST APPROVE OF ALL YOUR DOWNLOADS BEFORE THEY ARE ACQUIRED.
- NO TEXTING OR CELL PHONE WHILE DRIVING. PEOPLE CAN DIE! IF YOU NEED TO MAKE A CALL OR SEND/RECEIVE A TEXT, PULL OVER SAFELY AND DO SO. ANY VIOLATION OF THIS WILL IMMEDIATELY RESULT IN A SIX-MONTH SUSPENSION OF YOUR DRIVING PRIVILEGES. NO EXCEPTIONS.
- YOU MUST OBEY ALL SCHOOL RULES ABOUT CELL PHONES USE AND OTHER TECHNOLOGIES WHILE ON CAMPUS.
- No media at the dinner table.

Electronic Media and the Struggle for Connection Jeffrey E. Hansen, Ph.D. - Center for Connected Living, LLC

NEGOTIABLE RULES

 ALLOWED TO USE ELECTRONIC DEVICES BEFORE STARTING HOMEWORK:
YES No If YES, FOR HOW LONG? MINUTES.
ALL COMPUTERS AND DEVICES WITH INTERNET CONNECTIONS MUST BE USED IN A CENTRAL LOCATION: YES No
 MULTI-TASKING ACTUALLY MAKES HOMEWORK TAKE LONGER BECAUSE YOU HAVE TO RE-ORIENT YOURSELF AFTER EACH INTERRUPTION. TO ADDRESS THIS ISSUE, YOU WILL CHECK ONE:
DIVIDE YOUR DAY INTO TIME SLOTS TO FIRST DO ALL OF YOUR HOMEWORK THEN SOCIAL MEDIA, THEN EMAIL.
Take a 10-minute break for every 50 minutes of work
Take a 1 to 2-minute break after every 10 - 15 minutes of work
OTHER:
During homework, you will keep your cell phone in a central location: Yes No
DURING HOMEWORK TIME, YOU WILL TURN OF ALL NOTIFICATIONS: YES No
During Homework time, you can listen to music (better if a radio): Yes No
MAXIMUM SCREEN-TIME ON SCHOOL DAYS:
MAXIMUM SCREEN-TIME ON NON-SCHOOL DAYS:
AT BEDTIME, THE CELL PHONE WILL (CHECK ONE): REMAIN IN THE BEDROOM
BE PLACED IN A CENTRAL LOCATION IN THE HOUSE
THIS AGREEMENT IS VALID UNTIL CHANGES ARE MUTUALLY AGREED UPON.
Date:
PERSON GRANTED ACCESS TO THE TECHNOLOGY
Date:
PERSON(S) WHO OWNS THE TECHNOLOGY

Jeffrey E. Hansen, Ph.D. - Center for Connected Living, LLC

References

Alexander, B. "Addiction: The View from the Rat Park," www.Brucekalaxander.com, 2010, http://brucekalexander.com/articles-speeches/rat-park/148-addiction-the-view-from-rat-park.

American Academy of Pediatrics, "Children, Adolescents and the Media: Council on Communication and the Media," *Pediatrics* 132, no.5 (2013): 58-61.

PubMed link: https://www.ncbi.nlm.nih.gov/pubmed/28448255

doi link: http://doi.org/10.1542/peds.2013-2656

Anderson, C. et al., "Violent Video Game Effects on Aggression, Empathy, and Prosocial Behavior in Eastern and Western Countries: A Meta-Analytic Review." *Psychological Bulletin* 136, no.2 (March 2010): 151 – 173.

PubMed link: https://www.ncbi.nlm.nih.gov/pubmed/20192553

doi link: https://doi.org/10.1037/a0018251

Atladottir, H. et al., "Time Trends in Reported Diagnosis of Childhood Neuropsychiatric Disorders: A Danish Cohort Study," *Archives of Pediatrics & Adolescent Medicine* 161, no. 2 (February 2007): 193-98, doi:10.1001.

PubMed link: https://www.ncbi.nlm.nih.gov/pubmed/17283306
doi link: https://doi.org/10.1001/archpedi.161.2.193

Bandura, A., et al., "Transmission of Aggression through Imitation of Aggressive Models," *Journal of Abnormal and Social Psychology* 63 (1961): 575-582, http://psychology.com/http://p

PubMed link: https://www.ncbi.nlm.nih.gov/pubmed/13864605

Bartholow, B. et al., "Chronic Violent Video Game Exposure and Desensitization to Violence: Behavioral and Event-Related Brain Potential Data," *Journal of Experimental Social Psychology* 42, no. 4 (July 2006): 532-39, doi:10,1016/j.jesp.2005.08.006.

doi link: http://doi.org/10.1016/j.jesp.2005.08.006

Behncke, I. "Evolution's gift of play, from bonobo apes to humans," TED TALK 2011, https://www.ted.com/talks/isabel_behncke_evolution_s_gift_of_play_from_bonobo_apes_to_humans ?language=en#t-316668

Becker, M. et al., "Media Multitasking is Associated with Symptoms of Depression and Social Anxiety," *Cyberpsychology, Behavior and Social Networking* 16, no. 2 (February 2013): 132-35, doi:10.1089/cyber.2012.0291.

PubMed link: https://www.ncbi.nlm.nih.gov/pubmed/23126438

doi link: https://doi.org/10.1089/cyber.2012.0291

Jeffrey E. Hansen, Ph.D. - Center for Connected Living, LLC

Belk, R. "Worldly Possessions: Issus and Criticisms," Advances in Consumer Research 10 (1983): 514-19.

Blue Cross and Blue Shield Study (2018).

https://www.bcbs.com/the-health-of-america/reports/major-depression-the-impact-overall-health

Cajochen, C. et. al., "Evening Exposure to a Light-Emitting Diodes (IED)-Backlit Computer Screen Affects Circadian Physiology and Cognitive Performance," *Journal of Applied Physiology* 110, no. 5 (May 2011): 1432-38, doi:10.1152/japplphysiol.00165.2011.

PubMed link: https://www.ncbi.nlm.nih.gov/pubmed/21415172 doi link: https://doi.org/10.1152/japplphysiol.00165.2011

Cacioppo, J. "The Lethality of Loneliness," Ted Talk 2013, https://www.youtube.com/watch?v=_0hxl03JoA0

Cacioppo, J. et al., "Day-to-Day Dynamics of Experience-Cortisol Associations in a Population-Based Sample," *PNAS* 103 no. 45 (October 2006): 17058-17063.

PubMed link: https://www.ncbi.nlm.nih.gov/pubmed/17075058

doi link: https://doi.org/10.1073/pnas.0605053103

Cacioppo, J. et al., (2008). *Loneliness: Human Nature and the Need for Social Connections*. New York, NY: W. W. Norton & Company.

Cacioppo, J. et al., "Perceived Social Isolation Makes Me Sad: 5-Year Cross-Lagged Analyses of Loneliness and Depressive Symptomatology in the Chicago Health, Aging, and Social Relations Study," *Psychology and Aging* 25, no.2 (2010): 453-463.

PubMed link: https://www.ncbi.nlm.nih.gov/pubmed/20545429

doi link: https://doi.org/10.1037/a0017216

Cash, H. & McDaniel, K. (2008). Video Games and Your Kids: How Parents Stay in Control. Issues Press

Chrousos, G. et al., "Metabolic Consequences of Stress during Childhood and Adolescence," *Metabolism, Clinical and Experimental* 61, no. 5 (May 2012): 611-19, doi:10.1016/j.metbol.2011.10.005.

PubMed link: https://www.ncbi.nlm.nih.gov/pubmed/22146091
doi link: https://doi.org/10.1016/j.metabol.2011.10.005

Cigna (2018).

https://www.cigna.com/newsroom/news-releases/2018/new-cigna-study-reveals-loneliness-atepidemic-levels-in-america

Cohen S. et al., The McGill Quality of Life Questionnaire: a measure of quality of life appropriate for people with advanced disease. A preliminary study of validity and acceptability. *Palliative Medicine* 9, no. 3 (1995):207–219.

Jeffrey E. Hansen, Ph.D. - Center for Connected Living, LLC

 PubMed link:
 https://www.ncbi.nlm.nih.gov/pubmed/7582177

 doi link:
 https://doi.org/10.1177/026921639500900306

Cox, E. et al., "Trends in the Prevalence of Chronic Medication Use in Children: 2002-2005," *Pediatrics* 122, no. 5 (November 1, 2008): e1053-e1061, doi:10.1542/peds.2008-0214.

PubMed link: https://www.ncbi.nlm.nih.gov/pubmed/18977954

doi link: https://doi.org/10.1542/peds.2008-0214

Datenbur et al., "The Effects of Picture Motion on Emotional Responses," *Journal of Broadcasting & Electronic Media* 42, no.1 (May 18, 2009): 113-127.

doi link: https://doi.org/10.1080/08838159809364437

Davies, W (2016). *The Happiness Industry: How the Government and Big Business Sold Us Well-Being.* New York: Verso, 106.

DeAngelis, T. "Therapy Gone Wild," American Psychological Association 44, no. 8 (September 2013): 48.

NOTE: This is actually in Monitor on Psychology, the magazine of the APA

Doan, A. (2012). *Hooked on Games*. Coralville, IA: F.E.P. International, Inc.

Dobnik, V. (2004, April 7). "Surgeons May Err Less by Playing Video Games." Retrieved September 1, 2005, from NBC News: www.nbcnews.com/id/4685909/ns/technology_and_science-games/t/surgeons-may-error-less-playing-video-games/#.VW5IIWCQb0c.

Dunckley, V. "Electronic Screen Syndrome: An Unrecognized Disorder?" Psychology Today, July 23, 2012.

PubMed link: https://www.ncbi.nlm.nih.gov/pubmed/

doi link: http://doi.org/

Dunckley, V. (2015). Reset your Child's Brain. Novato, CA: New World Library.

Engelhardt, C. et al., "This is Your Brain on Violent Video Games: Neural Desensitization to Violence Predicts Increased Aggression Following Violent Video Game Exposure," *Journal of Experimental Psychology* 47, no 5 (September 2011): 1033-36, doi:101016/j.jesp.2011.03.027.

PubMed link: https://www.ncbi.nlm.nih.gov/pubmed/

doi link: http://doi.org/

Evangelista, B. Attention Loss Feared as High-Tech Rewires the Brain," San Francisco Chronicle, November, 2009.

"Facing the Screen Dilemma: Young Children, Technology and Early Education," *Campaign for a Commercial Free Childhood*, October 2012, https://www.commercialfreechidhood.org/screendelemma

Farchian, T. "Depression: Our Modern Epidemic," Marina Times, April 2016.

Jeffrey E. Hansen, Ph.D. - Center for Connected Living, LLC

Felitti, V. et al., (2014) "Chadwick's Child Maltreatment: Sexual Abuse and Psychological Maltreatment," Volume 2 of 3, Fourth Edition.

Felitti, V. "Adverse Childhood Experiences and the Risk of Depressive Disorder in Childhood," *Journal of Affective Disorders* 82 (November 2004): 217-225.

PubMed link: https://www.ncbi.nlm.nih.gov/pubmed/

doi link: http://doi.org/

Freeman, B. "Researchers Examine Video Gaming's Benefits." (n.d.). Retrieved June 2, 2015 from the U.S. Department of Defense: www.defense.gov/news/newsarticle.aspx?id=57695.

Gentile, D. et al., "Violent Content in Video Games Effects on Children and Adolescents: A Review of the Literature, "Minerva Pediatrica 57, no. 6 (December 2005): 337-58.

PubMed link: https://www.ncbi.nlm.nih.gov/pubmed/

doi link: http://doi.org/

Gilbert, N. "Green Space: A Natural High," Nature 531 (March 2016): 56-57.

PubMed link: https://www.ncbi.nlm.nih.gov/pubmed/

doi link: http://doi.org/

Goleman, D. "Emotional Intelligence: Mixed Model," Universal Class, assessed November 16, 2016, https://www.universalclass.com/articles/psychology/emotional-intelligence-mixed-model.htm

Gray, P. "Declining Student Resilience: A Serious Problem for Colleges," *Psychology Today,* September 22, 2015.

PubMed link: https://www.ncbi.nlm.nih.gov/pubmed/

doi link: http://doi.org/

Greenfield, S. (2015). *Mid Change: How digital Technologies Are Leaving Their Mark on Our Brains.* New York, NY: Random House.

Griffiths, M. (2011). https://www.theguardian.com/technology/gamesblog/2011/sep/22/game-transfer-phenomena./

Guangbheng, D. et al., "Impaired Inhibitory Control in Internet Addiction Disorder: A Functional Magnetic Resonance Imaging Study: *Psychiatry Research* 203, nos. 2-3 (September 2012): 153-158, doi:10.1016/jpscychresns.2012.02.001.

PubMed link: https://www.ncbi.nlm.nih.gov/pubmed/22892351 https://doi.org/10.1016/j.pscychresns.2012.02.001

Hari, J. "Everything You Think You Know about Addiction Is Wrong." TED Global London, 14:42. June, 2015.

Jeffrey E. Hansen, Ph.D. - Center for Connected Living, LLC

https://www.ted.com/talks/johann_hari_everything_you_think_know_about_addiciton_is_wrong?language=en

Hari, J. (2018). Lost Connections: Uncovering the Real Causes of Depression – And the Unexpected Solutions. Berryville, VA: Berryville Graphics, Inc.

Higuchi, S. et al., "Effects of VDT Tasks with a Bright Display at Night on Melatonin, Core Temperature, Heart Rate, and Sleepiness," *Journal of Applied Physiology* 94, No. 5 (May 2003) 1773-76, doi:10.1152/Jappphysiol.00616.2002.

PubMed link: https://www.ncbi.nlm.nih.gov/pubmed/12533495
doi link: https://doi.org/10.1152/japplphysiol.00616.2002

Indiana University School of Medicine, "Violent Video Games Alter Brain Function in Young Men," *Science Daily* December 1m 2001, www.sciencedaily.com/releases/2011/11/111130095251.htm.

Internet Live Stats, website, www.internetlivestats.com

Ivory, J. and Kalyanaraman, S. "The Effects of Technological Advancement and Violent Video Content in Video Games on Players' Feelings of Presence, Involvement, Physiological Arousal, and Aggression," *Journal of Communication*, 57, no. 3 (September 2007): 532-55, doi:10.1111/j.1460-2466.2007.00356.x.

PubMed link: https://www.ncbi.nlm.nih.gov/pubmed/

doi link: http://doi.org/10.1111/j.1460-2466.2007.00356.x

Kasser, T. (2003). The High Price of Materialism. Cambridge: MIT Press.

Kardaras, N. (2016). Glow Kids. New York, NY: St. Martin's Press.

Kersting, T. (2016). *Disconnected: How to Reconnect our Digitally Distracted Kids*. Independent Publishing Platform.

Koepp, M. et al., "Evidence for Striatal Dopamine Release during a Video Game." *Nature*, 393, no. 6682 (May 21, 1998): 266-268, doi:10.1018/30498.

PubMed link: https://www.ncbi.nlm.nih.gov/pubmed/9607763

doi link: https://doi.org/10.1038/30498

Koenig H. et al., "Attendance at religious services, interleukin-6, and other biological parameters of immune function in older adults," *International Journal of Psychiatry Medicine*, no. 27 (1997): 233–250.

PubMed link: https://www.ncbi.nlm.nih.gov/pubmed/9656726
doi link: https://doi.org/10.2190/40NF-Q9Y2-0GG7-4WH6

Louv, R. (2005). Last Child in the Woods. New York: Workman Publishing.

Jeffrey E. Hansen, Ph.D. - Center for Connected Living, LLC

Loyola University Health System. (2008, March 22). "Virtual-Reality Video Games to Help Burn Patients Play Their Way to Pain Relief." Retrieved June 20, 2014, from ScienceDaily:www.sciencedaily.com/releases/2008/03/080319152744.htm.

Mark, G. et al., "Stress and Multitasking in Everyday College Life: An Empirical Study of Online Activity," *CHI'14 Proceedings of the SIGCHI on Human Factors in Computing Systems* (ACM Press, 2014): 41-50,doi:10.1145/2556288.2557361.

doi link: https://doi.org/10.1145/2556288.2557361

Marmot et al., "When reciprocity fails: effort-reword imbalance in relation to coronary heart disease and health functioning within the Whitehall II study," *Occupational and Environmental Medicine*, 59 (2002): 777-784, doi:10.1136/oem.59.11.777.

PubMed link: https://www.ncbi.nlm.nih.gov/pubmed/12409537

doi link: https://www.ncbi.nlm.nih.gov/pmc/articles/PMC1740240/

Monbiot, G., "The Age of Loneliness is Killing Us," *Guardian*, October 14, 2014., https://www.the gurardian.com/commentisfee/2014/14/age-of-loneliness-killing-us, as accessed September 16, 2016

Moreno, C. et al., "National Trends in the Outpatient Diagnosis and Treatment of Bipolar Disorder in Youth," *Archives of General Psychiatry* 64, no. 9 (September 2007): 132-139, doi:10.1001/archpsyc.64.9.1032.

PubMed link: https://www.ncbi.nlm.nih.gov/pubmed/

doi link: http://doi.org/

Nass, C. (2013). "Are You Multitasking Your Life Away?" https://www.youtube.com/watch?v=PriSFBu5CLs

Nepomnaschy, P. et al., "Stress and Female Reproductive Function: A Study of Daily Variations in Cortisol, Gonadotrophins, and Gonadal Steroids in a Rural Mayan Population," *American Journal of Human Biology: The Official Journal of the Human Biology Council* 16, no. 5 (October 2004): 523-32, doi:10.1002/ajhb.20057.

doi link: http://doi.org/10.1001/archpsyc.64.9.1032

Ng, S. et al., "Addiction to the Internet and Online Gaming," *Cyberpsychology & Behavior: The Impact of the Internet, Multimedia and Virtual Reality on behavior and Society* 8, no. 2 (April 2005): 110-13, doi:10.1089/cpb.2005.8.110.

PubMed link: https://www.ncbi.nlm.nih.gov/pubmed/15938649

doi link: https://doi.org/10.1089/cpb.2005.8.110

Jeffrey E. Hansen, Ph.D. - Center for Connected Living, LLC

Ophir, E. et al., "Cognitive Control in Media Multitaskers," *Proceedings of the National Academy of Sciences of the Unties States of America* 106:37: (2009), 15583-15587.

PubMed link: https://www.ncbi.nlm.nih.gov/pubmed/19706386

doi link: https://doi.org/10.1073/pnas.0903620106

Palladino, L. (2015). *Parenting in the Age of Attention-Snatchers: A step-by-step Guide to Balancing Your Child's Use of Technology.* Boston, MA: Shambhala.

Pederson, T. "Hyper-Texting Associated with Health Risks for Teens," Psych-Central, October 6, 2015.

Pervanidou et al., "Stress and Obesity/Metabolic Syndrome in Childhood and Adolescence," *International Journal of Pediatric Obesity: IJPO: An Official Journal of the International Association for the Study of Obesity,* 6, Suppl 1 (September 2011): 21-28, doi:10.3109/17477166.2011.615996.

PubMed link: https://www.ncbi.nlm.nih.gov/pubmed/21905812 doi link: https://doi.org/10.3109/17477166.2011.615996

Pinker, S. (2015). The Village Effect: Why Face-to-Face Contact Matters. London: Atlantic Books.

Rideout, V. et al., "Zero to Six: Electronic Media in the Lives of Infants, Toddlers and Preschoolers," 2003, http://eric.ed.gov/?id=ED482302; D.A. Christakis et al., "Television Video, and Computer Game Usage in Children under 11 years of Age," *Journal of Pediatrics* 145, no.5 (2004): 652-56.

PubMed link: https://www.ncbi.nlm.nih.gov/pubmed/15520768
doi link: https://doi.org/10.1016/j.jpeds.2004.06.078

Rideout, V. et al., "Generation M2: Media in the Lives of 8- to 18-Year Old's," *Kaiser Family Foundation Study*, 2010, http://kff.org/other/poll-finding/report-generation-m2-media-in-the-lives/

Rizzolatti, G. et al., "The Mirror-Neuron System," *Annual Review of Neuroscience* 27 (2004): 169-192. This is a technical article. For an informative, plain-language presentation, visit *Nova* at PBS (air date January 25, 2005), www.pbs.org/wgbh/nova/body/morror-neurons.html

PubMed link: https://www.ncbi.nlm.nih.gov/pubmed/15217330

doi link: https://doi.org/10.1146/annurev.neuro.27.070203.144230

Rosen, L. (2012). *iDisorder: Understanding Our Obsession with Technology and Overcoming Its Hold on Us.* New Your, NY: Palgrave Macmillan.

Sapolsky, R. (2002). A Primate's Memoir. London: Vintage.

Sapolsky, R. "Cortisol Concentrations and the Social Significance of Rank Instability Among Wild Baboons," *Psychoneuoendochrinology* 17, no. 6 (November 1992): 701-709.

PubMed link: https://www.ncbi.nlm.nih.gov/pubmed/1287688

Jeffrey E. Hansen, Ph.D. - Center for Connected Living, LLC

Shayer, M. et al., "Thirty Years on – a Large Anti-Flynn Effect? The Piagetian Test Volume & Heaviness Norms 1975-2003," *British Journal of Educational Psychology* 77, no. 1 (March 2007): 25-41, doi:10:1348/000709906X96987.

doi link: https://doi.org/10.1348/000709906X96987

SSI Annual Statistical Report, 2012 (Washington, DC: Social Security Administration, July 2013, http://www.ssa.gov/policy/docs/statcomps/ssi_asr/2012/ssi_asr/2012/ssi_asr12.pdf

Strathearn, L. "Maternal Neglect: Oxytocin, Dopamine and the Neurobiology of Attachment," *Journal of Neuroendocrinology* 23, no. 11 (November 2011): 1054-65, doic:10.1111/j.1365-2826.2011.02228.x.

PubMed link: https://www.ncbi.nlm.nih.gov/pubmed/21951160 doi link: https://doi.org/10.1111/j.1365-2826.2011.02228.x

Strawbridge, W. et al., Frequent attendance at religious services and mortality over 28 years. *Am J Public Health*, No. 87 (1997): 957–961.

PubMed link: https://www.ncbi.nlm.nih.gov/pubmed/9224176

Strohle, A., "Physical Activity, Exercise, Depression, and Anxiety Disorders," *Journal of Neural Transmission* 116, no. 6 (June 2009): 777.

PubMed link: https://www.ncbi.nlm.nih.gov/pubmed/18726137
doi link: https://doi.org/10.1007/s00702-008-0092-x

Sutherland, J. (2014). *Jumbo: The Unauthorized Biography of a Victorian Sensation.* London: Aurum Press.

Suzuki, A. "[Emotional functions of the insula]," *Brain and Nerve = Shinkei Kenkyo no Shinpo* 64, no. 10 (October 1, 2012): 1103-12.

PubMed link: https://www.ncbi.nlm.nih.gov/pubmed/23037601

The ABC of Gender Equality in Education: Aptitude, Behavior, Confidence." Retrieved July 21, 2015 from the Organization for Economic Cooperation and Development: www.oecd.org/publications/the-abc-ofgender-equality-in-education-9789264229945-en.htm.p.43.

<u>The Guardian</u> (2011). https://www.theguardian.com/technology/gamesblog/2011/sep/22/gametransfer-phenomena

Turner, A. (2017). *Breaking the Feedback Loop: How I Liberated myself from Internet Addiction and you can too*. Lexington, KY: Phanarian II.

Jeffrey E. Hansen, Ph.D. - Center for Connected Living, LLC

Twenge, J. (2017). *iGen: Why Today's Super-Connected Kids Are Growing Up Less Rebellious, More Tolerant, Less Happy – and Completely Unprepared for Adulthood.* New York, NY: Atria.

Twenge, J., "Time Period and Birth Cohort Differences in Depressive Symptoms in the U.S., 1982-2013," *Social Science Research* 121, no. 2 (June 2014): 437-454.

doi link: http://doi.org/10.1007/s11205-014-0647-1

Twenge, J. (2006). Generation Me. New York, NY: Free press.

Wallenius, M., "Salivary Cortisol in Relation to the Use of Information and Communication Technology (ICT) in School-Aged Children," *Psychology*, no. 1 (2010): 88-95, doi:10.4236/psych.2010.12012.

doi link: http://doi.org/10.4236/psych.2010.12012

Weinschenk, S. "100 things You Should Know About People: #8 – Dopamine Makes You Addicted to Seeking Information – The Team W Blog. The Team W Blog (2009).

Weng, Chung-bo et al., "A voxel-based morphometric analysis of brain gray matter in online game addicts," *Zhangua yi xue za zhi* 92, no. 45 (December 4, 2012): 3221-23.

PubMed link: https://www.ncbi.nlm.nih.gov/pubmed/23328472

Wilson, G. (2014). Your Brain on Porn. UK: Commonwealth Publishing.

Zimbardo, P. and Coulombe, N. (2016). Man Interrupted. Newburyport, MA: Conari Press.

26 October 2019